

Town of Raymond FY 2016-2017 Draft Budget February 12, 2016 Table of Contents

(Click on item to go to that page)

Town Manager Budget Submission Memo	3
Estimated Mill Rate	7
Debt Service by Year	8
Municipal Budget Calculator	9
LD1 Municipal Spending Calculation	10
Multi Year Budget Summary	11
Administration	15
Elections	18
Town Clerk's Budget Request Explanation	19
TRIO Software Annual Maintenance	21
Assessing	22
Code Enforcement	23
Town Hall	24
Insurance	25
General Assistance	27
Technology Department	28
Community Development & Services	29
Fire - EMS Department	30
Fire - EMS Department Cover Letter	32
Raymond Fire Rescue Proposed Budget	34
Animal Control	35
Infrastructure	36
Public Works	37

Table of Contents Continued.....

Public Works Budget Request	39
Solid Waste	40
Pine Tree Waste Agreement	41
Employee Compensation & Training	42
Training Proposal	43
Consumer Price Index (CPI)	45
Cemeteries	46
Cemeteries Budget Details and Projections	47
American Legion Flags	48
Parks/Recreation	49
Raymond Baseball	50
Raymond Baseball & Softball	51
Raymond Recreation Association	52
Raymond Rattlers	53
Raymond Village Library	54
Raymond Village Library Request	55
Capital Improvements	60
Raymond Fire Rescue Department - 5 year plan	61
County Tax	62
Cumberland County Taxes	63
TIF District	64
Raymond Waterways Protective Association (RWPA)	65
Raymond Casco Historical Society	66
Regional Transportation Program (RTP)	67
Estimated Municipal (Non-Property Tax) Revenues	78

Town Manager Budget Submission Memo



401 Webbs Mills Road Raymond, Maine 04071 207.655.4742 Fax 207.655.3024

Memorandum

Date: February 12, 2016

To: Budget-Finance Committee & Selectboard

From: Don Willard, Town Manager

Re: FY 2016-2017 Budget

The FY 2016-2017 Town Manager's municipal budget is attached. It is being submitted in a new searchable electronic format, which should improve functionality. Budget review with the Budget-Finance Committee and Selectboard will commence on Monday, February 29th and continue on Monday, March 7th. Both meetings will begin at **6:30 pm** at the Broadcast Studio. Members of the Budget-Finance Committee and Selectboard can submit questions in advance and answers will be sent out prior to the first meeting.

For the FY 2016-2017 budget, the Selectboard adopted the following budget performance measures, which were provided in advance of budget submissions to all Town Departments and affiliated outside agencies. A brief summary of budgeting measures taken follows each goal.

1. Consideration can be given to using UFB in excess of \$2,000,000 for major, non-recurring capital improvements.

The Undesignated Fund Balance at the beginning of the current fiscal year was \$2,127,892. As of the end of January, the remaining balance was \$2,121,047.29. The proposed use in the FY 2016-2017 budget is \$75,000 to pay part of the costs of replacing the roof on the Public Safety Building.

2. Increase appropriation for capital road work – based upon Road Improvement Committee report.

An increase in the appropriation for road work could be made, but the current combined resources available for FY 16-17, are at the capacity of what can be completed from a construction standpoint, based on past history.

3. Develop a core services budget.

As in prior years a core services budget has been compiled with study undertaken to ensure that municipal operations meet statutory requirements.

4. Continue to explore privatization and outsourcing of services for cost savings

In the current year, payroll and time & attendance have been outsourced. When fully implemented, these changes will lead to enhanced managerial control and employee accountability.

5. Explore working with neighboring towns and Cumberland County government to cut costs and/or improve services.

Although there are currently no new initiatives in the proposed budget, existing relationships have been maintained. There is, however, an active exploration of new contract services underway now with a neighboring community. In addition, a citizen group from another neighboring town is interested in exploring ways to work more efficiently with the Town of Raymond. It is premature to consider any related outcomes at this writing.

6. Maintain current service levels in roadside solid waste and recycling collection.

This is the final year of the current contract with Pine Tree Waste, at a negotiated CPI increase of 0.6%. The proposed budget maintains current service levels. Prior to FY2017-2018, a new contract for these services will be sought.

7. Bond for capital improvements vs capital reserve budgeting.

There are no new bonds proposed at this time, but the bonding process has been used successfully for two bonds in recent years. In 2015 the Town maintained its AAA S&P rating.

8. Consider department budgeting needs and anticipated needs going forward, with the understanding that all budget areas may be subject to change.

As in prior years, departmental needs have been reviewed by the Department Heads and the Town Manager. All areas have been scrutinized.

9. New spending levels should be governed by the estimated increase in property tax revenues.

This budget does not rely on estimated increases in property tax revenues. It is formulated based on the valuation at commitment. Significant expected valuation increases will be somewhat mitigated by the increase in the Homestead Exemption. This budget as proposed is \$260,018 under the LD1 levy limit as calculated by contracted assessor, Curt Lebel.

10. Consider new and expiring debt service budget impacts, as they relate to budget requests.

New capacity in the amount of \$14,247 was created by a reduction in long-term bond payments and related interest and has been taken into consideration in this budget. The next bonds to be retired will be the Public Safety Bond, the Route 302 Improvement Bond, and the Waterline Bond. The final payments for these bonds will be made in FY 2017-2018.

11. Continue to invest in capital improvements and infrastructure.

The Town's financial commitment to improved infrastructure continues through combined road re-construction and, in FY 2016-2017, the replacement of the roof on the Public Safety Building.

12. Public Works should consider capital equipment and staffing needs (ex. Mechanic for both PS/PW).

The Public Works Director does not anticipate a need for a change in the department capital equipment request.

A staffing-needs analysis was completed and it was determined that, based on current expenses vs projected cost savings, this move would not be financially advantageous at this time.

13. Consider a referendum for a new recreational facility.

In-depth investigations of available options have been conducted. There are currently no suitable locations owned or available for the Town to purchase, although the search for a site continues.

14. A 5-10 year IT Capital Improvement Plan should be prepared to keep digital systems and software current.

With the proposed equipment and software upgrades currently being put into place, updating will be an ongoing incremental and annual process using off-the-shelf products and components. No additional large capital expenditures are anticipated during the next 5-10 years.

Additional Information:

With respect to appropriations, the draft budget proposal represents an increase of \$72,414 on a gross budget basis, and a decrease of \$33,243 on a net basis (after revenues are factored in).

Municipal revenue collections suggest a robust and strengthening local economic climate. Motor vehicle excise tax collections continue on an upward trend and construction-related permit activity is also up sharply. It is reasonable to expect a larger increase in valuation growth than in recent prior years, although the associated new revenue is not calculated into the budget proposal.

The FY 2016-2017 budget, while addressing the Selectboard's goals, with cost containment as the guiding tenet, does provide for some recommended new areas of municipal spending, as well as increases initiated by outside agencies. Most notable among these are:

Recommended increase for the Deputy Treasurer to assume part-time HR duties Additional hours for the Tax Collector and G.A. Administrator New Administrative Support for the Public Works Director 2% contracted increase for unionized Public Safety employees, and the second and final special adjustments for per diem members to more closely align their pay with other local area departments

Change from full-time station manager to per diem videographer and increased responsibilities for the Network Administrator

\$5,000 increase requested by Raymond Village Library

\$5,000 increase requested by Raymond Waterways

\$4,656 increase requested by RTP Lake Region Bus (Explorer)

Maine State Revenue Sharing projections are not yet available from the state. Accordingly, the estimate being used in the FY 2016-2017 proposed budget is approximately the same as in the current year.

A new account group has been created and identified in the proposed budget as Employee Compensation and Training, which includes an appropriation for recommended training and a separate appropriation for a possible merit pay plan. This second appropriation budgets an allowance of 0.6% of payroll, in accordance with past practice, to correspond with the previous 12 month Northeast Region Consumer Price Index (CPI), and includes associated Social Security match or ICMA match amounts. This appropriation may be adjusted depending upon Selectboard actions related to the review and implementation of a merit based pay system. The consultant report will be presented and discussed at a Selectboard workshop meeting scheduled for March 8th at 6:00 PM at the Broadcast Studio.

I look forward to our first meeting on February 29th.

Estimated Mill Rate

Town of Raymond Estimated Mill Rate FY 2016-2017

	2016/2017FY	2015/2016FY	2014/2015FY	2013/2014FY	2012/2013FY	2011/2012FY	2010/2011FY	2009/2010FY	2008/2009FY	2007/2008 FY	2006/2007FY	Difference	Inc/Dec	Mill R
		actual	actual	actual	actual									pa
Town's Valuation	\$1,008,340,200	\$1,008,340,200	\$1,003,399,500	\$999,656,500	\$998,406,400	\$993,041,816	\$988,272,643	\$980,917,698	\$974,116,001	\$966,595,681	\$954,366,863	\$0	0.00%	
Assessments:														-
County Tax	\$676,263	\$647,964	\$617,503	\$627,814	\$589,109	589,325	\$544,946	\$560,674	\$545,548	\$507,245	\$481,299	\$28,299	4.37%	0.6
Municipal Appropriation	\$4,207,608	\$4,135,194	\$4,376,507	\$4,325,612	\$3,693,710	3,645,536	\$3,647,969	\$3,695,340	\$3,804,554	\$3,709,511	\$3,681,857	\$72,414	1.75%	4.
TIF District	\$200,968			\$203,506							\$187,399	-\$23,367	-10.42%	0.
School/ Education	\$8,523,010	\$224,335 \$8,523,010	\$218,013 \$8,530,676	\$8,202,640	\$199,556 \$8,151,520	177,568 7,304,249	\$193,823 \$7,544,364	\$193,823 \$8,078,075	\$188,900 \$7,781,647	\$199,796 \$7,081,450	\$7,031,206	-\$23,367 \$0	0.00%	8.
							. , ,		. , ,		. , , ,	-		
Overlay	\$16,790	\$16,790	\$30,674	\$34,681	\$27,081	191,988	\$388,293	\$163,194	\$134,179	\$247,647	\$267,353	\$0	0.00%	0.0
Total Assessment	\$13,624,639	\$13,547,293	\$13,773,373	\$13,394,253	\$12,660,976	\$11,908,666	\$12,319,395	\$12,691,106	\$12,454,828	\$11,745,649	\$11,649,114	\$77,346	0.57%	-
Deductions:													+	
State Revenue Sharing	\$130,000	\$130,470	\$130,470	\$195,000	\$205,000	\$200,000	\$200,000	\$233,163	\$240,000	\$240,000	\$258,285	-\$470	-0.36%	-0.
lomestead/BETE Exemptions	\$111,000	\$79,997	\$79,789	\$67,307	\$70,039	\$78,025	\$79,902	\$94,435	\$80,574	\$70,875	\$69,615	\$31,003	38.76%	-0.
Revenue	\$1,362,000	\$1,287,150	\$1,723,000	\$1,885,800	\$1,303,626	\$1,303,006	\$1,366,148	\$1,465,512	\$1,613,802	\$1,575,498	\$1,586,672	\$74,850	5.82%	-1.
Total Deductions	\$1,603,000	\$1,497,617	\$1,933,259	\$2,148,107	\$1,578,665	\$1,581,031	\$1,646,050	\$1,793,110	\$1,934,376	\$1,886,373	\$1,914,572	\$105,383	7.04%	-1.
Net Assessment	\$12,021,639	\$12,049,676	\$11,840,114	\$11,246,146	\$11,082,311	\$10,327,635	\$10,673,345	\$10,897,996	\$10,520,452	\$9,859,276	\$9,734,542	-\$28,037	-0.23%	+
Net Assessment	\$12,021,039	\$12,049,676	\$11,040,114	\$11,240,140	\$11,062,311	\$10,327,635	\$10,673,345	\$10,697,996	\$10,520,452	\$9,659,276	\$9,734,542	-\$20,037	-0.23%	+
Mill Rate	0.01192	0.01195	0.01180	0.01125	0.01110	0.01040	0.01080	0.01111	0.01080	0.01020	0.01020			
Tax Impact \$150,000 Home	\$1,788	\$1,793	\$1,770	\$1,688	\$1,665	\$1,560	\$1,620	\$1,667	\$1,620	\$1,530	\$1,530		+	
Tax Impact \$250,000 Home	\$2,981	\$2,988	\$2,950	\$2,813	\$2,775	\$2,600	\$2,700	\$2,778	\$2,700	\$2,550	\$2,550			
Tax Impact \$350,000 Home	\$4,173	\$4,183	\$4,130	\$3,938	\$3,885	\$3,640	\$3,780	\$3,889	\$3,780	\$3,570	\$3,570			
Est. Mill Rate:													+	+
County	\$0.67	\$0.64	\$0.62	\$0.63	\$0.59	\$0.59	\$0.55	\$0.57	\$0.56	\$0.52	\$0.50			
Town	\$2.80	\$2.85	\$2.68	\$2.42	\$2.35	\$2.45	\$2.61	\$2.30	\$2.25	\$2.35	\$2.33			
School	\$8.45	\$8.45	\$8.50	\$8.21	\$8.16	\$7.36	\$7.63	\$8.24	\$7.99	\$7.33	\$7.37			
56.166.	\$11.92	\$11.95	\$11.80	\$11.25	\$11.10	\$10.40	\$10.80	\$11.11	\$10.80	\$10.20	\$10.20			T
Budgeted Amounts	\$ 10,083.40	\$ 10,083.40	\$ 10,034.00	\$ 9,996.57	\$ 9,984.06	\$ 9,930.42	\$ 9,882.73	\$ 9,809.18	\$ 9,741.16	\$ 9,665.96	\$ 9,543.67	0.01		
equal (=) on mill rate	\$ 100,834.02	\$ 100,834.02	,			\$ 99,304.18	,	,			, ,,,,,,,,,,,,,,,,,,,,,,,,,,,,,,,,,,,,,	0.10		
	\$ 1,008,340.20	\$ 1,008,340.20	\$ 1,003,399.50	\$ 999,656.50	\$ 998,406.40	\$ 993,041.82	\$ 988,272.64	\$ 980,917.70	\$ 974,116.00	\$ 966,595.68	\$ 954,366.86	1.00		
	*** FY 2016/2017 is esti	mated mill rate ON	II V no octimator	have been recei	rod for DCI #14 or	Dovonuo Charine	a and final value	ation will not be	available until	Contombor ***				_

Debt Service by Year

BOND DEBT SERVICE

YEAR		P.S.B.			RTE 302		v	VATERLIN	NE	2013	Road Constr	uction	2015 Fi	re Truck-Sand	Salt Bldg	YEARLY	BALANCE	1999 8	CHOOL B	OND	
	Principal	Interest	Total	Principal	Interest	Total	Principal	Interest	Total	Principal	Interest	Total	Principal	Interest	Total	PAYMENTS		Principal	Interest	Total	Balance
2014-2015																574,594	2,861,525				1,948,790
2015-2016	106,356	8,781	115,137	40,400	3,336	43,736	59,031	4,874	63,905	200,000	40,000	240,000	90,000	16,800	106,800	569,578	3,264,397	389,758	35,419	425,177	1,559,032
2016-2017	106,356	4,416	110,772	40,400	1,678	42,078	59,030	2,451	61,481	200,000	36,000	236,000	90,000	15,000	105,000	555,331	2,709,066	389,758	0	389,758	1,169,274
2017-2018	106,356	325	106,681	40,400	124	40,524	59,030	181	59,211	200,000	32,000	232,000	90,000	13,200	103,200	541,616	2,167,450	389,758	0	389,758	779,516
2018-2019										200,000	28,000	228,000	90,000	11,400	101,400	329,400	1,838,050	389,758	0	389,758	389,758
2019-2020										200,000	24,000	224,000	90,000	9,600	99,600	323,600	1,514,450	389,758	0	389,758	0
2020-2021										200,000	20,000	220,000	90,000	7,800	97,800	317,800	1,196,650				
2021-2022										200,000	16,000	216,000	90,000	6,000	96,000	312,000	884,650				
2022-2023										200,000	12,000	212,000	85,000	4,250	89,250	301,250	583,400				
2023-2024										200,000	7,500	207,500	85,000	2,550	87,550	295,050	288,350				
2024-2025										200,000	2,500	202,500	85,000	850	85,850	288,350	0				
	319,068	13,522	332,590	121,200	5,138	126,338	177,091	7,506	184,597	2,000,000	218,000	2,218,000	885,000	87,450	972,450	2,241,119		1,948,790	35,419	1,984,209	

Municipal Budget Calculator

Proposed Gross Municipal Budget 4,207,608
Less Projected Revenues -1,492,000
Less Estimated Homestead Reimbursement -91,000
Less Estimated BETE Reimbursement -20,000

Proposed Net Municipal Budget 2,604,608

The FY2016-2017 allowed LD1 levy limit as calculated by contract assessor, Curt Lebel, is \$2,864,626.

2,864,626 allowed net municipal budget

1,492,000 projected revenues

91,000 estimated homestead exemption reimbursement

20,000 estimated BETE reimbursement

4,467,626 given projected revenues and estimated homestead exemption, gross municipal budget should be no greater than this

4,207,608 currently proposed gross budget

-4,467,626 allowed gross budget

(260,018) Current proposed budget exceeds(/is less than) the LD1 limit by this much

*** ESTIMATE ONLY **** ESTIMATE ONLY *** ESTIMATE ONLY ***

LD1 Municipal Spending Calculation

		<u>-</u>			
2016/2017 Fiscal Year Pr	operty 1	Гах Levy Municipal S	pending L	imitation (unfina	alized)
2015/20)16 Mun	icipal Property Tax I	_imit		
Property Tax Levy Limit	\$	2,766,952.69	FY 15/16		
Increased Tax Levy Limit	\$	-	FY 15/16		
2015/20	16 Mun	icipal Property Tax A	ctuals		
Core Municipal Tax Levy	\$	2,657,736.32	FY 14/15		
Applicable Limit Less Core Levy	\$	109,216.37			
Notes:					
Calculating Growth Limitation I	Factor				
Avg. Real TPI		2.67%	(provided b	y State)	
Property Growth Factor		0.86%	(see calcul	ation below)	
Growth Limitation Factor	-	3.53%			
Calculating Property Growth Fa	actor (as	s of 4/01/2015)			
New Property Taxed for 1st Time (New Builds)			\$	3,789,800.00	
Any Splits Assessed for 1st Time (New Splits)			\$	486,700.00	
Net Value of Improvements (Pick up Work)			\$	4,204,300.00	
New Personal Property (positive increases only from each property reco	ord)		\$	148,200.00	
"New Value" Total			\$	8,629,000.00	(numerator)
Total Taxable Value of Municipality (4/1/2014) (Adjusted for Abatements & Supplementals)			\$ 1,	008,357,300.00	•
Property Growth Factor				0.86%	
Property Tax Levy Limit (before	"net ne	ew funding" deducte	d)		
2015/2016 Property Tax Levy Limit	\$	2,766,952.69	,		
(multiplied by Growth Limitation Factor)	<u> </u>	103.53%			
Allowable Growth Subtotal	\$	2,864,626.12			
Adjustment for New State Fund	ing ("ne	et new funding")			
Estimates from fiscal year yr 2015/2016 -Mun. Rev Sharing	\$	130,469.72	estimated		
(X Growth Factor if < than '16-17 yr rev sharing		100.00%			
Total (adjusted)	\$	130,469.72	estimated		
Estimates for fiscal year 2016/2017 -Mun. Rev Sharing	\$	130,469.72			
Net Difference	\$				
Final Calculation of Property Ta	ax Levy	Limit			-
2015/2016 Property Tax Levy Limit	\$	2,766,952.69			
Growth Limitation Factor		103.53%			
Allowable Growth Subtotal	\$	2,864,626.12			
<u>Deduction</u> /Addition (net new funding)	\$	-			
Property Tax Levy Limit	\$	2,864,626.12			

Multi Year Budget Summary

	16/17 Budget	15/16 Budget	14/15 Budget	13/14 Budget	12/13 Budget	11/12 Budget	10/11 Budget	\$ diff last/this	% diff
	10,1. Budget	-5, -0 Dauget	, Dauget	,zuaget	, _ Dauget	, Dauget	,-1 Dauget	1000,0115	,0 till
Administration									
Salaries	354,667	341,872	327,254	322,780	317,702	308,052	301,468	12,795	3.74263
Supplies	4,000	6,600	4,000	4,000	4,200	4,000	4,300	-2,600	-39.39394
Equipment	600	600	1,500	500	500	500	500	0	0.00000
Service contracts	21,935	15,829	15,539	15,890	18,433	18,490	18,311	6,106	38.57477
Utilities-phone	4,800	5,000	5,000	5,000	5,500	5,900	5,900	-200	-4.00000
Postage	8,060	7,690	8,290	7,931	6,977	6,853	6,480	370	4.81144
Audit & legal	36,875	36,875	38,000	30,000	26,000	26,000	26,000	0	0.00000
Dues / publications/remembrances	1,565	1,465	1,505	1,305	1,355	1,155	1,205	100	6.82594
Advertising	4,200	4,000	4,000	3,000	2,500	2,000	1,000	200	5.00000
Registry of Deeds	5,700	5,000	5,000	4,000	4,500	4,500	3,500	700	14.00000
Travel & training	10,099	10,099	9,999	10,999	11,199	9,399	9,399	0	0.00000
Printing	2,800	3,200	3,200	2,500 7,097	2,500 8,655	2,500 7,825	3,700	-400	-12.50000
Elections Total	7,375 462,676	9,685 447,915	8,806 432,093	415,002	410,021	397,174	8,228 389,991	-2,310	-23.85132 3.29549
Total	402,070	447,913	432,093	415,002	410,021	397,174	309,991	14,761	3.29349
Assessing									
Contract Assessor	30,000	30,000	30,000	25,000	25,000	30,000	30,000	0	0.00000
Assistant Salary	14,976	11,279	11,123	10,967	10,754	15,678	24,669	3,697	32.77773
Supplies/Equipment	1,100	1,100	1,100	1,000	1,100	1,059	1,500	0	0.00000
Legal (Assessing & BAR)	0	0	0	900	1,000	1,000	1,200	0	0.00000
Software maintenance	8,985	8,800	8,575	8,360	8,456	7,350	7,100	185	2.10227
Registry of Deeds	1,200	1,200	1,200	1,200	1,200	1,200	1,200	0	0.00000
Total	56,261	52,379	51,998	47,427	47,510	56,287	65,669	3,882	7.41137
Code Enforcement Department									
Code Enforcement Officer	65,024	65,024	64,126	63,240	62,000	53,596	52,548	0	0.00000
Assistant Code Enforcement Officer	10,000	10,000	10,000	00,210	02,000	55,550	10,371	0	0.00000
Municipal Assistant	14,976	13,535	13,348	13,161	12,905	11,775	9,100	1,441	10.64647
Supplies	1,000	1,000	1,000	1,000	1,000	1,500	1,000	0	0.00000
Vehicle Fuel/Maintenance	4,000	4,000	4,000	4,000	4,000	4,000	4,000	0	0.00000
Training/Conferences/Dues	1,500	1,500	1,500	1,500	1,500	1,500	1,000	0	0.00000
Phone	1,400	1,400	1,400	1,400	1,400	1,400		0	0.00000
Software	5,000	4,000	4,000	1,200	1,200			1,000	25.00000
Total	102,900	100,459	99,374	85,501	84,005	73,771	78,019	2,441	2.42985
Town Hall	1.200	1 200	1.507	1.640	1 100	1700	2 220	_	0.00000
Supplies	1,200	1,200	1,586	1,640	1,100	1700	2,220	0	0.00000
Equipment Heating oil	1,900 1,920	1,900 2,700	1,800 4,320	1,800 4,320	1,000 4,995	3,000 5,600	3,000 6,000	-780	0.00000 -28.88889
Utilities	8,500	9,000	9,000	7,400	11,000	13,500	14,500	-780	-28.88889
Contract services	1,075	2,085	1,550	1,520	1,497	1,453	1,403	-1,010	-48.44125
Town Hall repairs/renovations/maint	9,020	2,000	2,000	2,000	3,000	3,000	3,500	7,020	351.00000
Total	23,615	18,885	20,256	18,680	22,592	28,253	30,623	4,730	25.04633
Insurance									
Social Security	97,364	96,686	91,085	87,154	84,851	83,073	84,487	678	0.70124
Unemployment	1,000	1,000	1,000	1,000	1,000	1,000	1,000	0	0.00000
Liability/Vehicle Insurance	52,500	49,100	42,100	40,000	28,000	29,002	29,002	3,400	6.92464
Workers Comp	26,354	24,607	24,607	26,000	28,000	29,000	30,970	1,747	7.09961
Inland Marine	3,505	3,300	2,950	2,500	2,125	1,999	1,986	205	6.21212
Public officials liab.	2,100	1,425	1,300	1,350	1,350	1,350	1,350	675	47.36842
Health/Dental	245,000	240,000	240,000	229,000	253,671	243,201	265,867	5,000	2.08333
Life insurance	4,800	5,500	5,500	5,300	4,450	4,450	4,795	-700	-12.72727
ICMA Ret Corp	54,800	56,569	51,955	41,900	47,798	47,907	44,635	-1,769	-3.12715
Medical Collection Fees	12,500	12,000	12,000	12,000	12,000	12,000	14,400	500	4.16667
Total	499,923	490,187	472,497	446,204	463,245	452,982	478,492	9,736	1.98618
General Assistance									
GA	6,000	6,000	6,000	6,000	6,000	6,000	4,000	0	0.00000
Total	6,000	6,000	6,000	6,000	6,000	4,000	2,000	0	0.00000

	16/17 Budget	15/16 Budget	14/15 Budget	13/14 Budget	12/13 Budget	11/12 Budget	10/11 Budget	\$ diff last/this	% diff
	10/17 Budget	15/10 Dauget	11/10 Duaget	15/14 Buaget	12/15 Daaget	11/12 Daaget	10/11 Duaget	lastyans	70 0111
Technology Department								0	
Broadcast Station Videographer	15,506	35,506	35,000	16,724	12,293	9,235	3,600	-20,000	-56.32851
Cable broadcasting expenses	19,000	19,000	12,000	10,000	9,000	9,000	9,000	0	0.00000
Technology Svcs Admin Salary	80,000	60,000	60,000	60,000	60,000	60,000	60,000	20,000	33.33333
Technology/computers/upgrades	59,165	59,165	59,165	58,165	58,165	58,165	63,800	0	0.00000
Data Management Services	10,600	10,600	14,200	13,600	13,600	28,600	13,600	0	0.00000
Total	184,271	184,271	180,365	158,489	153,058	165,000	150,000	0	0.00000
Community Development									
Planning Services	26,500	26,500	21,500	21,500	36,500	17,000	26,100	0	0.00000
Secretary	7,488	10,151	10,011	9,871	9,679	11,775		-2,663	-26.23387
Director of Development	0	3,000						-3,000	-100.00000
Supplies	500	500	500	250	250	250	250	0	0.00000
Planning Board Ordinance Updates	5,000	5,000	4,000	4,000		4,500	6,500	0	0.00000
Advertising	2,000	1,500	1,500	1,500	1,500	1,500	1,500	500	33.33333
Comp Plan implementation	0	0	0			0	1,500	0	0.00000
Conservation Commission	0	0	0	0	2,000	2,000	4,000	0	0.00000
Community Projects using Timber Funds	0	0	55,000					0	0.00000
GPCOG	0	0	0	0	4,699	3,869	0	0	0.00000
Total	41,488	46,651	92,511	37,121	54,628	40,894	39,850	-5,163	-11.06729
Ti (TMC D									
Fire/EMS Department									
Clothing allowance	5,000	5,000	5,000	5,000	5,000	5,000	5,000	0	0.00000
Operations	25,000	22,000	22,000	22,000	18,000	17,000	15,955	3,000	13.63636
Travel	2,000	2,400	2,400	2,400	2,400	4,400	4,400	-400	-16.66667
Fire/Rescue Payroll	446,411	442,911	421,790	395,454	387,700	377,432	376,432	3,500	0.79023
Dispatch Services	30,741	31,700	31,700	31,700	31,700	31,700	31,700	-959	-3.02524
Building maint	21,750	21,900	17,000	12,244	12,244	12,244	12,244	-150	-0.68493
New equipment	8,000	8,000	8,000	8,000	7,000	7,000	7,000	0	0.00000
Gas/oil	13,000	16,000	18,000	18,278	17,278	15,278	15,278	-3,000	-18.75000
Vehicle Maintenance	36,000	31,000	30,000	28,400	26,400	23,400	23,400	5,000	16.12903
Firefighter Equipment and repair	5,500	6,000	5,700	5,700	5,700	5,700	5,700	-500	-8.33333
Radio repairs & replacement	10,709	10,000	10,000	7,800	7,800	7,800	7,800	709	7.09000
Heating of buildings	9,000	10,000	12,000	13,000	13,000	13,000	16,000	-1,000	-10.00000
Utilities	25,010	23,966	26,966	26,966	26,966	26,966	26,966	1,044	4.35617
Maintenance and License Contracts	6,350	6,000	6,000	5,721	4,721	4,721	4,721	350	5.83333
Health & safety	7,300	7,300	7,300	4,955	4,955	4,000	4,000	0	0.00000
Dues & publications; EMS assessment	1,600	1,200	900	900	900	900	900	400	33.33333
Training	10,500	10,500	10,500	19,790	10,500	10,500	10,500	0	0.00000
Fire prevention	1,300	1,000	500	500	500	500	500	300	30.00000
Turn-out gear/equip	10,200	10,200	9,300	7,225	4,500	8,500	8,500	0	0.00000
SCBA	4,800	4,400	4,400	4,400	2,200	2,155	1,200	400	9.09091
Total	680,171	671,477	649,456	620,433	589,464	578,196	578,196	8,694	1.29476
Animal Control									
Revenue	(\$4,000)	(\$4,000)	(\$4,000)	(\$4,200)	(\$4,000)	(\$4,000)	(4,000)	0	0.00000
Salaries	7,900	7,900	7,814	7,708	7,532	6,327	6,000	0	0.00000
Uniforms	400	400	400	400	400	400	500	0	0.00000
Equipment	500	500	500	500	500	500	600	0	0.00000
Mileage/Expenses	5,300	5,300	5,300	5,300	5,200	5,200	5,000	0	0.00000
Contract services	6,122	6,122	5,856	5,856	5,856	6,160	5,671	0	0.00000
Total	16,222	16,222	15,870	15,564	15,488	14,587	13,771	0	0.00000
Infrastructure		01.01.	01.00	40.07	40.04-	40.00-			0.000
Streetlights	21,816	21,816	21,000	19,960	19,960	19,330	20,930	0	0.00000
Total	21,816	21,816	21,000	19,960	19,960	19,330	21,220	0	0.00000

	16/17 Budget	15/16 Budget	14/15 Budget	13/14 Budget	12/13 Budget	11/12 Budget	10/11 Budget	\$ diff last/this	% diff
Public Works									
Salaries	260,191	258,319	253,570	231,610	225,098	215,129	211,114	1,872	0.72469
Supplies/uniforms	3,500	3,500	3,000	3,000	3,000	3,000	5,000	0	0.00000
Materials	15,000	15,000	15,000	15,000	15,000	15,000	15,000	0	0.00000
Street signs	5,500	5,500	5,500	5,500	3,000	3,000	3,000	0	0.00000
Road salt	60,000	60,000	60,000	60,000	60,000	71,000	71,000	0	0.00000
		· ·							
Equipment	4,500	4,500	4,000	3,000	3,000	3,000	1,000	0	0.00000
Equipment maintenance	39,625	39,625	39,625	39,625	32,500	30,000	20,000	0	0.00000
Gas/diesel	29,000	29,000	29,000	29,000	29,000	18,000	22,000	0	0.00000
Utilities-Phone/CMP	4,000	4,000	4,000	4,000	4,000	4,000	5,600	0	0.00000
District One-PW	5,000	5,000	5,000	5,000	5,890	5,890	6,575	0	0.00000
Building maintenance	7,100	7,100	7,100	7,100	8,500	7,700	3,500	0	0.00000
Travel & training	400	400	400	400	500	0	0	0	0.00000
Snow removal contract	185,420	185,420	181,005	176,591	176,591	169,862	164,560	0	0.00000
Striping contract	17,554	17,554	15,394	15,394	11,000	11,000	10,000	0	0.00000
Roadside mowing	4,300	4,300	2,500	2,500	3,200	3,200	3,200	0	0.00000
					-		· ·		0.00000
Subcontracting	6,000	6,000	6,000	6,000	6,000	6,000	6,000	0	
Rental equipment	2,500	1,000	1,000	1,000	1,000	1,000	750	1,500	150.00000
Winter Sand	41,200	41,200	41,200	41,200	41,200	41,200	41,200	0	0.00000
Total	690,790	687,418	673,294	645,920	628,479	607,981	589,499	3,372	0.49053
C I'IW 4									
Solid Waste		4	40.10	40.1	40.1		2		
Recycling pickup & haul	127,381	126,621	124,875	121,235	121,235	117,700	114,278	760	0.60022
Recycling committee	0	0	500	700	1,200	1,200	1,200	0	0.00000
Roadside pickup	127,381	126,621	124,875	121,235	121,235	117,700	114,278	760	0.60022
MMWAC	61,500	61,500	43,400	43,400	46,400	49,300	52,200	0	0.00000
MMWAC debt service	0	0	135,527	143,821	152,115	160,409	168,703	0	0.00000
ecomaine (RWS) demo project	0	0	0	20,213	20,896	20,896	20,896	0	0.00000
Total	316,262	314,742	429,177	450,604	463,081	467,205	471,555	1,520	0.48294
Enterprise Appropriations	10.000							40.000	0.00000
Training	10,000							10,000	0.00000
Merit Increases	4,989							4,989	0.00000
Total	14,989							14,989	0.00000
Cemeteries				4	4	4	2		
Contract services	22,379	16,048	12,760	12,760	11,212	11,112	11,112	6,331	39.45040
General repair/maintenance	4,200	4,000	4,000	4,000	5,000	5,000	5,000	200	5.00000
Software Maintenance	585								0.00000
Raymond Hill Cemetery survey	0	0	2,500	0	0	0	0	0	0.00000
Map and plot locations plan	0	0	0	0	8,365	0	0	0	0.00000
Raymond Hill Cemetery survey	0	0	2,500	0	0	0	0	0	0.00000
, ,									
Map and plot locations plan	0	0	0	0	8,365	0	0	0	0.00000
Total	27,164	20,048	21,760	16,760	32,942	0	0	6,531	35.49481
Parks/Recreation									
Materials/equipment	2,500	2,500	2,500	2,500	3,500	3,500	0	0	0.00000
Contract services	8,688	8,038	6,898	6,697	6,697	6,697	6,697	650	8.08659
Raymond Baseball/Softball	1,000	1,000	1,000	1,000	1,000	1,000	1,000	0	0.00000
Raymond Rattlers Snowmobile Club	1,600	800	800	800	2,000	2,000	2,000		100.00000
						-	-	800	
Agawam mowing /soccer	2,000	2,000	2,000	2,000	2,000	2,000	2,000	0	0.00000
Total	15,788	14,338	13,198	12,997	15,197	15,197	11,697	1,450	10.11299
Raymond Village Library	/0.000	FF 00°	40.000	27.500	25.000	20.000	20.000		0.0000
Library	60,000	55,000	40,000	37,500	35,000	30,900	30,900	5,000	9.09091
Maintenance expense per Agreement	500	500	500					0	0.00000
Total	60,500	55,500	40,500	37,500	30,900	30,900	30,900	5,000	9.00901

	16/17 Budget	15/16 Budget	14/15 Budget	13/14 Budget	12/13 Budget	11/12 Budget	10/11 Budget	\$ diff last/this	% diff
CIP									
PW-Equipment Reserve	85,000	85,000	35,000	135,000	35,000	35,000	35,000	0	0.00000
PW - Road construction bond payment	0	0	96,731	100,086	103,263	106,297	109,213	0	0.00000
Paving/Road Maintenance	275,000	275,000	275,000	500,000	240,000	240,000	234,838	0	0.00000
Municipal Facilities Maint/Improvement	25,000	25,000	25,000	25,000	25,000	25,000	25,000	0	0.00000
Public Safety Bldg bond payment	110,772	115,137	115,424	118,779	123,358	132,829	136,385	-4,365	-3.79114
Fire Dept equipment bond payment	0	0	56,003	57,945	59,784	61,541	63,229	0	0.00000
PW – 2013 Road Const. Bond Payment	236,000	240,000	63,000	,,,,,,,,,,,,,,,,,,,,,,,,,,,,,,,,,,,,,,,	,	. ,-		-4,000	-1.66667
Fire Department Equipment, Facilities	150,000	75,000	75,000	355,000	75,000	75,000	75,000	75,000	100.00000
Bond Payment for Fire Truck, Sand/Salt Shed	105,000	105,000	-,,,,,,		.,	-,,,,,,,,	.,	0	0.00000
Technology Equipment Upgrades	0	41,749						-41,749	-100.00000
Broadcast Studio Back-up Generator	0	0	25,000					0	0.00000
Fire Pond Rehabilitation	0	0	15,000					0	0.00000
PSB Visibility/Sight distance Work	0	0	15,500					0	0.00000
Pole Barn to house PW & PS equipment	0	0	80,000					0	0.00000
Valley Road Communications Tower Facility	0	0	118,000					0	0.00000
Engine 2 Down Payment	0	0	175,000					0	0.00000
Patricia Avenue Recreational Facility	0	25,000	0					-25,000	-100.00000
Total	986,772	986,886	1,169,658	1,291,810	661,405	675,667	678,665	-114	-0.01155
						·			
Gross Budget	4,207,608	4,135,194	4,289,633	4,240,471	3,613,970	3,553,653	3,552,128	72,414	1.75116
County Tax Assessment	647,964	647,964	617,503	627,814	589,109	589,325	544,946	0	0.00000
Total	647,964	647,964	617,503	627,814	589,325	589,325	544,946	0	0.00000
TIF									
Hydrant Rental	5,796	5,796	5,650	5,600	5,460	5,300	5,360	0	0.00000
Waterline Bond Payment	61,481	63,905	64,064	65,926	68,467	73,724	75,697	-2,424	-3.79313
Route 302 Bond Payment	42,078	43,736	43,845	45,119	46,858	50,456	51,806	-1,658	-3.79093
Street Flag Maintenance	1,000	1,000	1,000	1,000	1,000	1,000	1,000	0	0.00000
Route 302 Corridor	29,721	34,341	30,951	30,551	29,493	30,288	33,597	-4,620	-13.45331
Raymond Waterways	20,000	17,500	17,500	17,500	15,000	15,000	15,000	2,500	14.28571
Raymond/Casco Historical	1,800	1,800	1,800	1,800	1,800	1,800	1,800	0	0.00000
GPCOG Dues	4,436	4,436	4,436	4,436				0	0.00000
Economic Development	0	7,000	7,000	7,000				-7,000	-100.00000
GIS contract	25,000	25,000	25,000	20,000				0	0.00000
RTP Lake Region Bus	9,656							9,656	0.00000
GIS Plotter	0	10,000	0					-10,000	-100.00000
GIS 2016 OrthoFlight	0	10,862	0					-10,862	-100.00000
Sebago Lake Health: MVLP	0	1,500	0					-1,500	-100.00000
Main Street Sidewalk Project grant match	0	0	32,000					0	0.00000
Total	200,968	226,876	233,246	198,932	168,078	177,568	184,260	-25,908	-11.41945

Administration

2016-2017 Administration Account # 0100

Total Appropriation Request -- \$462,676

Sub-accounts

0100 Wages		\$354,667
Town Manager	(Salary)	\$97,380
A portion of salary is us	sed to purchase long-term disability insurance	
Finance Director	40 hrs per week - Salary	\$78,416
Deputy Finance Director	24.29/hr @ 38 hrs/week	\$47,998
Tax Collector	21.00/hr (a) 34 hrs/week	\$37,128
Clerk	40 hrs per week - Salary	\$55,000
Deputy Clerk/Tax Collector	/Counter/	
G.A. Coordinator	17.03/hr @ 15 hrs/week	\$13,284
Deputy Clerk/Dep Tax Colle	ector/Counter 15.00/hr @ 17.75 hrs/week	\$13,845
Administrative Support *	18.00/hr @ 6 hrs/week	\$5,616
(16 hrs under Assess	sing, 2 hrs under Public Works)	
* A request has been made f	for a limited number of hours to support the "Ever	ybody Loves Raymond" event,
which will be reimbursed by	the Raymond Revitalization Committee	
Selectmen	5 members @ \$1,200/year	\$6,000
Deputy Clerk/Dep Tax Colle Administrative Support * (16 hrs under Assess * A request has been made f which will be reimbursed by	ector/Counter 15.00/hr @ 17.75 hrs/week 18.00/hr @ 6 hrs/week sing, 2 hrs under Public Works) For a limited number of hours to support the "Every the Raymond Revitalization Committee"	\$13,845 \$5,616 rybody Loves Raymond" event

0200 Supplies \$4,000

Included are paper products (forms, envelopes, labels, stickers, etc); office supplies; computer supplies

0300 Equipment \$600

Chairs; desks; filing cabinets, adding machines, and other office equipment

0325 Service Contracts \$21,935

Northern Data (software licenses and support fees) - \$9,424, Postage machine rental - \$800; Postage Meter maintenance contract \$110, photo copier agreements - \$788; tax billing services from Northern Data - \$2,888, Lewiston Waste Water Control-\$250 for septic site license, Androscoggin Bank-\$250 (Trust Funds administration fee), TRIO Clerk Pkg maint.-\$500, PAYCHEX Time & Attendance - \$2000, Advantage Payroll-\$4925

0500 Telephone \$4,800

Verizon Wireless, Fairpoint, VOIP

0600 Postage	\$8,060
Tax Bills (semi-annual)	\$3,485
Tax bills – corrected re-submittals	\$25
30-day lien notices @\$6.74 (300)	\$2.022

Audit: Legal \$6,875	Mortgage holder lien notices @\$6.74 (50) 45 day automatic foreclosure notices @\$6.74 (60) Mortgage holder foreclosure notices @\$6.48 (2) Reminder notices Normal business mail, town wide mailings, posta	5)	\$337 \$405 \$169 \$49 \$1,568	
Excise guides \$150; Affiliated Health Assoc. \$175; MTCCA \$75; MTCTA \$75; MWDA \$30; CCMC newspapers and other publications \$300, notaries \$50, Remembrances \$700 – previously eliminated membership, along with TM's ICMA & MTCMA memberships ### Open Advertising Appeals Board; BAR; Selectmen; employment openings; public notices; and legal advertisements ### 1000 Registry of Deeds Lien filings; lien discharges; and quitclaim deed filings – have to pay for each year being quit-claimed through the IRS. The Town of Raymond uses the IRS standard rate. Town Manager Auto stipend Training and meetings #### Auto stipend Training and meetings #### MTCMA Conference ### 1500 ### 150	0700 Professional Services			\$36,875
Excise guides \$150; Affiliated Health Assoc. \$175; MTCCA \$75; MTCTA \$75; MWDA \$30; CCMC newspapers and other publications \$300, notaries \$50, Remembrances \$700 — previously eliminated membership, along with TM's ICMA & MTCMA memberships ### O900 Advertising Appeals Board; BAR; Selectmen; employment openings; public notices; and legal advertisements ### 1000 Registry of Deeds Lien filings; lien discharges; and quitclaim deed filings — have to pay for each year being quit-claimed ### 1100 Travel and Training The 2015 mileage reimbursement rate has been set at 54.0 cents per mile by the IRS. The Town of Raymond uses the IRS standard rate. Town Manager Auto stipend Training and meetings MTCMA Conference ICMA Conference BO MMA Conference Previously eliminated Town Manager attendance at MTCMA & MMA conference Office Staff Conferences and mileage Printing of Annual Town Report and Town Meeting Warrant \$2,800 ##################################				
newspapers and other publications \$300, notaries \$50, Remembrances \$700 —previously eliminated membership, along with TM's ICMA & MTCMA memberships ### Open Advertising Appeals Board; BAR; Selectmen; employment openings; public notices; and legal advertisements ### 1000 Registry of Deeds Lien filings; lien discharges; and quitclaim deed filings — have to pay for each year being quit-claimed ### 1100 Travel and Training The 2015 mileage reimbursement rate has been set at 54.0 cents per mile by the IRS. The Town of Raymond uses the IRS standard rate. Town Manager Auto stipend \$3,899 Training and meetings \$11,500 MTCMA Conference \$2900 MMA Conference \$2900 MMA Conference \$0 Previously eliminated Town Manager attendance at MTCMA & MMA conference Office Staff Conferences and mileage \$1,800 #### 1200 Printing Printing of Annual Town Report and Town Meeting Warrant \$2,800 #### 1400 Elections Lease second voting machine \$745 Conferences/training \$400 Postage \$100 @ .35 \$35 Election supplies Pens, paper, toner, etc. \$100	0800 Dues and Subscriptions/Publications/Rem	embrances		\$1,565
Appeals Board; BAR; Selectmen; employment openings; public notices; and legal advertisements 1000 Registry of Deeds Lien filings; lien discharges; and quitclaim deed filings – have to pay for each year being quit-claimed 1100 Travel and Training The 2015 mileage reimbursement rate has been set at 54.0 cents per mile by the IRS. The Town of Raymond uses the IRS standard rate. Town Manager Auto stipend Training and meetings MTCMA Conference ICMA Conference Previously eliminated Town Manager attendance at MTCMA & MMA conference Office Staff Conferences and mileage Printing Printing of Annual Town Report and Town Meeting Warrant \$2,800 1200 Printing Lease second voting machine Conferences/training Postage 100 @ .35 \$35 Election supplies Pens, paper, toner, etc.	newspapers and other publications \$300, notaries	\$50, Remembrances \$700 -pre		
Lien filings; lien discharges; and quitclaim deed filings – have to pay for each year being quit-claimed 1100 Travel and Training The 2015 mileage reimbursement rate has been set at 54.0 cents per mile by the IRS. The Town of Raymond uses the IRS standard rate. Town Manager Auto stipend Training and meetings MTCMA Conference ICMA Conference MMA Conference MMA Conference Office Staff Conferences and mileage 1200 Printing Printing of Annual Town Report and Town Meeting Warrant \$2,800 1400 Elections Lease second voting machine Conferences/training Pens, paper, toner, etc. \$35 \$100	0900 Advertising			\$4,200
Lien filings; lien discharges; and quitclaim deed filings — have to pay for each year being quit-claimed ### 100 Travel and Training The 2015 mileage reimbursement rate has been set at 54.0 cents per mile by the IRS. The Town of Raymond uses the IRS standard rate. Town Manager Auto stipend Training and meetings MTCMA Conference ICMA Conference ICMA Conference Previously eliminated Town Manager attendance at MTCMA & MMA conference Office Staff Conferences and mileage #### 1,800 #### 1200 Printing Printing of Annual Town Report and Town Meeting Warrant \$2,800 #### 2,800 Postage 100 @ .35	Appeals Board; BAR; Selectmen; employment of	penings; public notices; and lega	l advertisements	
The 2015 mileage reimbursement rate has been set at 54.0 cents per mile by the IRS. The Town of Raymond uses the IRS standard rate. Town Manager Auto stipend Training and meetings MTCMA Conference ICMA Conference MMA Conference MMA Conference Office Staff Conferences and mileage Printing of Annual Town Report and Town Meeting Warrant \$2,800 1400 Elections Lease second voting machine Conferences/training Postage Pens, paper, toner, etc. \$1,00 cents per mile by the IRS. The Town of Raymond uses the IRS standard rate. \$3,899 Training and meetings \$1,500 MTCMA Conference \$0 Eveniusly eliminated Town Manager attendance at MTCMA & MMA conference Office Staff Conferences and mileage \$1,800	1000 Registry of Deeds			\$5,700
The 2015 mileage reimbursement rate has been set at 54.0 cents per mile by the IRS. The Town of Raymond uses the IRS standard rate. Town Manager Auto stipend S3,899 Training and meetings MTCMA Conference ICMA Conference S0 Previously eliminated Town Manager attendance at MTCMA & MMA conference Office Staff Conferences and mileage Printing of Annual Town Report and Town Meeting Warrant \$2,800 1400 Elections Lease second voting machine Conferences/training Postage Pens, paper, toner, etc. \$100 @ .35 \$35 Election supplies Pens, paper, toner, etc.	Lien filings; lien discharges; and quitclaim deed	filings – have to pay for each ye	ar being quit-cla	imed
The Town of Raymond uses the IRS standard rate. Town Manager Auto stipend \$3,899 Training and meetings \$1,500 MTCMA Conference \$0 ICMA Conference \$2900 MMA Conference \$2900 MMA Conference \$0 Previously eliminated Town Manager attendance at MTCMA & MMA conference Office Staff Conferences and mileage \$1,800 1200 Printing Printing of Annual Town Report and Town Meeting Warrant \$2,800 1400 Elections Lease second voting machine \$745 Conferences/training \$400 Postage \$100 @ .35 \$35 Election supplies Pens, paper, toner, etc. \$100	1100 Travel and Training			\$10,099
Training and meetings MTCMA Conference ICMA Conference S2900 MMA Conference MMA Conference MMA Conference Office Staff Conferences and mileage 1200 Printing Printing of Annual Town Report and Town Meeting Warrant \$2,800 1400 Elections Lease second voting machine Conferences/training Postage Postage Pens, paper, toner, etc. \$1,500 \$2900 \$0 Postage \$1,800	The Town of Raymond uses the IRS standard rat Town Manager	1		
ICMA Conference \$2900 MMA Conference \$0 Previously eliminated Town Manager attendance at MTCMA & MMA conference Office Staff Conferences and mileage \$1,800 1200 Printing Printing of Annual Town Report and Town Meeting Warrant \$2,800 1400 Elections Lease second voting machine \$745 Conferences/training \$400 Postage \$100 @ .35 \$35 Election supplies Pens, paper, toner, etc. \$100	Training and meetings		\$1,500	
MMA Conference Previously eliminated Town Manager attendance at MTCMA & MMA conference Office Staff Conferences and mileage 1200 Printing Printing of Annual Town Report and Town Meeting Warrant \$2,800 1400 Elections Lease second voting machine Conferences/training Postage 100 @ .35 \$35 Election supplies Pens, paper, toner, etc.				
Office Staff Conferences and mileage \$1,800 1200 Printing Printing of Annual Town Report and Town Meeting Warrant \$2,800 1400 Elections Lease second voting machine \$745 Conferences/training \$400 Postage 100 @ .35 \$35 Election supplies Pens, paper, toner, etc. \$100			·	
Printing of Annual Town Report and Town Meeting Warrant 1400 Elections Lease second voting machine Conferences/training Postage Postage Pens, paper, toner, etc. \$2,800	Previously eliminated Town Manager	attendance at MTCMA & MM		
1400 Elections Lease second voting machine \$745 Conferences/training \$400 Postage 100 @ .35 \$35 Election supplies Pens, paper, toner, etc. \$100	1200 Printing			\$2,800
Lease second voting machine Conferences/training Postage Postage Pens, paper, toner, etc. \$745 \$400 \$35 \$35 Election supplies Pens, paper, toner, etc.	Printing of Annual Town Report and Town Meet	ing Warrant	\$2,8	800
Lease second voting machine Conferences/training Postage Postage Pens, paper, toner, etc. \$745 \$400 \$35 \$35 Election supplies Pens, paper, toner, etc.	1400 Elections			\$7,375
Postage 100 @ .35 \$35 Election supplies Pens, paper, toner, etc. \$100	Lease second voting machine			<u> </u>
Election supplies Pens, paper, toner, etc. \$100	Conferences/training		\$400	
Election supplies Pens, paper, toner, etc. \$100	Postage	100 @ .35	\$35	
June Town Meeting				
* ************************************	June Town Meeting			
Workers 4 @ 5 hours @ \$7.50 \$150	Workers	4 @ 5 hours @ \$7.50	\$150	

Moderator		\$100
June Town election Worker training Workers Ballot Counters Voting machine programming (municipal only) Print color ballots (municipal only) Absentee ballot postage Advertising Election Workers' Meals	6 @ 3 hours @ \$7.50 5 @ 13.5 hours @ \$7.50 5 @ 1.5 hours @ \$7.50 y) 1,000 @ .25 200 @ .71	\$135 \$507 \$57 \$400 \$250 \$142 \$320 \$120
RSU #14 Budget (assumed in conjunction with June Public Hearing Workers Voting machine programming (RSU ballot o Print color ballots (RSU only) Reimbursement by RSU 14	2 @ 3 hours @ 7.50	\$45 \$400 \$250 -\$695
November Election Worker training Workers Ballot Counters Voting machine programming (municipal onl Print color ballots (municipal only-out of con Absentee ballot postage Advertising Election Workers' Meals		\$270 \$1013 \$57 \$0 \$0 \$284 \$320 \$120
Unanticipated 1 Election Workers Ballot Counters Voting machine programming (municipal onl Print color ballots (municipal only if needed) Absentee ballot postage Advertising Election Workers' Meals	5 @ 13.5 hours @ \$7.50 5 @ 1.5 hours @ \$7.50 by if needed) 1 machine 1500 @ .25 100 @ .71	\$507 \$57 \$400 \$375 \$71 \$320 \$120

Elections

	FY 2015-16		FY 2016-17	
<u>Elections</u>	Details	Budget	Details	Budget
Conferences/Training		\$400.00		\$400.00
Lease 2 nd Voting Machine		\$800.00		\$745.00
Election Supplies				
Pens, paper, toner, etc.		\$100.00		\$100.00
Deputy Voter Registrar				
Payroll	200 hours @ \$8.26	\$1,652.00		\$0.00
Registrar				
Postage	100 @ \$.34	\$34.00	100 @ \$.35	\$35.0
November Election Worker Training	6 @ 3 hours @ \$7.50	\$135.00	12 @ 3 hours @ \$7.50	\$270.0
Workers	5 @ 13.5 hours @ \$7.50		10 @ 13.5 hours @ \$7.50	\$1,012.5
Ballot Counters			5 @ 1.5 hours @ \$7.50	\$1,012.30
	5 @ 1.5 hours @ \$7.50	φ50.25	1.5 HOUIS (# \$7.50	გე ნ.∠:
Voting Machine Programming (municipal only if needed)	2 machines	\$800.00	Propose using Selectmen's Contingency if needed	\$0.00
Print color ballots (municipal only if needed)	3,000 @ \$.25	\$750.00	Contingency ii needed	\$0.00
Absentee Ballot Postage	200 @ \$.69	\$138.00	400 @ \$.71	\$284.00
Advertising		\$144.00		\$320.0
Election Worker Meals		\$120.00		\$120.00
June Town Election				
Worker Training	6 @ 3 hours @ \$7.50	\$135.00	6 @ 3 hours @ \$7.50	\$135.00
RSU #14 Budget – Public Hearing Workers		••••••		
(reimbursed by RSU #14)	2 @ 3 hours @ \$7.50		2 @ 3 hours @ \$7.50	\$45.00
Election Day Workers	5 @ 13.5 hours @ \$7.50	\$506.25	5 @ 13.5 hours @ \$7.50	\$506.2
Election Day Ballot Counters	5 @ 1.5 hours @ \$7.50	\$56.25	5 @ 1.5 hours @ \$7.50	\$56.2
Voting Machine Programming (half reimbursed by RSU #14)	2 machines	\$800.00	2 machines	\$800.00
Print color ballots (half reimbursed by RSU #14)	1,500 @ \$.25	\$375.00	2,000 @ \$.25	\$500.00
Absentee Ballot Postage	200 @ \$.69	\$138.00	200 @ \$.71	\$142.00
Advertising		\$144.00		\$320.00
Election Worker Meals		\$120.00		\$120.00
RSU 14 Budget				
Reimbursement by RSU 14 for Budget Ballot Question		-\$632.50		-\$695.00
June Town Meeting				
	4 @ 5 hours @ \$7 50	@1E0.00	4 @ 5 hours @ \$7 50	¢150.00
Workers Moderator	4 @ 5 hours @ \$7.50	\$150.00 \$100.00	4 @ 5 hours @ \$7.50	\$150.00 \$100.00
		- 100.00		Ţ.00.0i
Unanticipated Election	E @ 40 E haves @ 67 50	PEOO O E	E @ 40 E hours @ \$7.50	# 500.01
Workers	5 @ 13.5 hours @ \$7.50		5 @ 13.5 hours @ \$7.50	\$506.2
Ballot Counters	5 @ 1.5 hours @ \$7.50	\$56.25	5 @ 1.5 hours @ \$7.50	\$56.2
Voting Machine Programming (only if needed, possibly hand count ballots)	1 machine	\$400.00	1 machine	\$400.00
Print color ballots (only if needed)	1,500 @ \$.25	\$375.00	1,500 @ \$.25	\$375.0
Absentee Ballot Postage	100 @ \$.69		100 @ \$.71	\$71.0
Advertising		\$144.00		\$320.00
Election Worker Meals		ψ144.00		\$120.00
<u>Total</u>		\$9,123.00		\$7,370.7

Town Clerk's Budget Request Explanation



Susan L Look Raymond Town Clerk 401 Webbs Mills Road Raymond, Maine 04071 207.655.4742 x121

January 21, 2016

TO: Don Willard – Town Manager FROM: Sue Look – Town Clerk/Registrar

RE: FY 2016-17 Budget Proposal for Elections and Clerk

Attached please find budget details for Elections, TRIO Software (used for Dog Licensing & historic vital records – annual maintenance only), and Cemeteries for FY 2016-17.

Elections Budget:

- The budget is different than last year for 3 major reasons:
 - I deleted the cost of needing to program the voting machines and produce ballots for a town referendum question in the November Election (a savings of \$1,550). We normally do not have a referendum question and if it becomes necessary the cost could possibly come from the Selectmen's contingency funds since it would be the Selectmen who should decide to have such a vote.
 - I deleted some of the costs for the RSU Budget Validation vote. Having now been through the process in in Raymond I realized that some of the monies budgeted last year are unnecessary.
 - With November being a Presidential Election, I increased the number of hours for workers and the number of absentee ballots to be mailed.
- This leaves a budget decrease of \$1,752.25 over last year.

Cemetery Budget:

• This is the first year that I have taken on the Cemetery Budget. For the past few years there has been a flat \$4,000 allotted for cemetery maintenance. I have broken this down to account for the maintenance Elaine Walston does at the Mountain Road Cemetery, the time that Richard Sanborn puts in to verify plots prior to sale or interment, monies for stone repair, and a small amount for supplies. Last year we purchased software to allow the tracking of cemetery data and has an annual maintenance fee. The total requested for these items is \$3,385 (\$615 less than last year).

Page 1 of 2

- The mowing contract was new last year, but the figures were not available until after budget season. The estimate last year for the cost of mowing the cemeteries was a bit under the actual cost, so for FY 2015-16 we will be over budget by \$5,606. This year's budget amount reflects the actual cost for the mowing contract.
- The new section of the Raymond Hill Cemetery has been surveyed and the tree removal has begun. The site is more overgrown than originally thought and will take more work than anticipated. We are proposing to complete this project over the next 2 years as follows:
 - FY 2016-17 complete the site preparation (tree removal, excavating, stump removal)
 - FY 2017-18 finish the project by grading, loaming, and seeding, and then use GIS technology to map the cemetery

Front Office Hours:

- We have had a number of changes over the past year in the Front Office:
 - Office renovations were completed
 - Cynthia Davenport was hired part-time to replace some of the hours that Alice Hamilton had been working (she needed to reduce her hours due to Social Security restrictions)
 - Sue Carr became the Tax Collector
 - Rita Theriault became the Human Resource Officer and took on the new payroll system
 - We have each taken on additional tasks since the departure of the executive secretary in September 2015 for leave and then in December 2015 for other opportunities
- Now that we have worked with our current staffing level for a few months, we feel that there should be 2 changes made to better meet business needs:
 - Currently Sue Carr is budgeted to work 32 hours per week and the Town Office is open 34 hours per week September to May and 37.5 hours June to August. This leaves us short staffed 1 afternoon or morning per week, often with only 1 staff member to wait on the public. We are proposing that Sue's hours be increased from 32 to 34 per week for an annual increase of \$2,184.
 - Currently Alice Hamilton is budget to work 8 hours per week with a primary focus on General Assistance. We have found that this is not enough time most weeks to meet the needs of General Assistance (for each applicant there is an appointment, research into their situation, phone calls to the State to confirm what can be done, etc.) and there is often very little or no time left for counter work. To remain within the Social Security restrictions Alice can not work more than 15 hours per week and we are proposing that Alice's hours be increased from 8 to 15 hours per week for an annual increase of \$6,198.92.
- Rita Theriault has taken on much more responsibility by becoming the Human Resource Officer and I would like to propose a \$3,000 annual increase.

TRIO Software Annual Maintenance

Software for Dogs & Vital Statistics

FY 2016-17

Details

Budget

TRIO Clerk Package

Annual Maintenance

\$500.00

Total

\$500.00

Assessing

2016-2017 Assessing Account #0125

Total Appropriation Request -- \$56,261

Copies of deeds for Town Office records

Sub-accounts

0050 Contract Assessor \$30,000 Contracted Assessor Curt Lebel – 60 days scheduled *0100 Salary* \$14,976 Assessor's Assistant – 16 hrs per week at \$18.00/hr 0200 Supplies/Equipment \$1,100 Office supplies 0275 Software Maintenance \$8,985 Vision annual software license, maintenance, tech support, and upgrades - \$6035; Website support - \$2250; NDS Bridge - \$500; Vision static database - \$200 \$1,200 0300 Registry of Deeds

Code Enforcement

2016-2017 Code Enforcement Account #0150

Total Appropriation Request -- \$102,900

Sub-accounts

0100 Code Enforcement Officer	\$65,024
Salary – 40 hrs per week	
0150 Assistant Code Enforcement Officer	\$10,000
May-Sept, as needed. Rate based on experience.	
0175 Code Office Administrative Support	\$14,976
16 hrs per week at \$18/hr. (This person also works 8 hrs/wk as support for Community Develop	oment)
0200 Supplies/Equipment	\$1,000
Office supplies	
0275 Software	\$5,000
0350 Vehicle Fuel/Maintenance	\$4,000
0500 Verizon Wireless	\$1,400
Phone & remote computer access	
1100 Training/Conferences	\$1,500
Includes travel & membership dues, training/conference costs	

Town Hall

2016-2017 Town Hall Account #0200

Total Appropriation Request -- \$ 23,615

Sub-accounts

0200 Supplies		\$1,200
Water and water cooler rental, maintenance	\$400	
Toiletries; paper goods; hardware; and misc.	\$800	
0300 Equipment		\$1,900
Equipment purchases, copier lease		
0400 Heating Oil		\$1,920
1200 gallons of fuel @ \$1.60/gallon		
0500 Utilities		\$8,500
CMP electric		
1300 Contract Services		\$1,075
Mowing Town Office-N/C (included in contract), alarm monitoring-\$1,075		
1400 Renovation/Repairs/Maintenance		\$9,020

Represents monies to cover any unforeseen events that may occur for repairs or maintenance – Additional funding requested for FY2016-2017 includes a cleaning contract @ 135/wk

Insurance

2016-2017 Insurance Account #0400

Total Appropriation Request -- \$499,923

Sub-accounts

Employer's share of Social Security

0699 Unemployment Insurance

\$1,000

0749 Liability/Vehicle Insurance
\$52,500

General liability insurance and property/vehicle insurance

0799 Workers Compensation Insurance
\$26,354

The components that comprise the rate are the number of employees, salaries, modification rate and the job classification rates

0899 Public Officials Liability Insurance \$2,100

0900 Inland Marine \$3,505

Includes rescue watercraft and other miscellaneous equipment

1399 Health and Dental Insurance Premiums

\$245,000

Medical and Dental Insurance for 18 employees; pays 85% of family coverage This includes negotiated TM long-term disability insurance (from salary).

1450 Life Insurance \$4,800

Provided for full time employees, based on annual salary and age of employee. Also includes additional Life Insurance for TM as negotiated per contract (from salary).

ICMA Retirement match benefit for 15 employees.

All full time employees are eligible for the ICMA Retirement plan.

The maximum amount allowed after 5 years of employment is a match of 5% of gross wages.

Employees eligible to receive family coverage/two person/employee with child(ren)/health care but elect NOT to take advantage are eligible to receive up to \$3454 (established in 2002 as half the cost of family coverage at that time) annually or additional life insurance benefits. The estimated cost to the Town in FY 2015-2016 for employees who elect to take the ICMA Retirement option instead of the health plan that they are eligible for will be \$9,652, for 4 employees.

1600 Rescue Billing Services

\$12,500

This is the cost for the Town of Raymond's billing services with Medical Reimbursement Services of Windham and is based on 8% of collected amounts. They collect from insurance companies those fees charged for rescue calls/ambulance transportation.

General Assistance

2016-2017

General Assistance

Account # 0500

Total Appropriation Request -- \$6,000

Sub-accounts

0110 General Assistance \$6,000

This account is used for aid to families with extreme levels of poverty. Expenditures for housing, food, fuel, and medical payments are issued from this account. No increase for FY 2016-17. Expenditures are currently reimbursed by the State of Maine at a 50% level.

The Town has the Community Assistance Fund for those needing assistance but not qualifying for General Assistance. At the time of this draft, that account has \$24,316 available.

Technology Department

2016-2017 Technology Department Account #0550

Total Appropriation Request -- \$184,271

Sub-accounts

0100 Cable Broadcasting Videographer

\$15,506

Part-time videographer position (a) \$15/hr

0150 Technology Services Administrator

\$80,000

Contract position for administration of network services as well as management and operation of the Broadcast Studio

0200 Cable Broadcasting expenses

\$19,000

Supplies, software and hardware maintenance, including \$3000 subscription fee for live streaming; Electricity and heating expenses have been added to this line.

0600 Technology/computer/upgrades

\$59,165

This includes annual upgrades, maintenance, replacement costs, virus protection renewals, sonic wall upgrades and renewals, and technical training. Upcoming are major server upgrades and overhauls.

0900 Data Management Services

\$10,600

Software upgrades & maintenance \$5000 Hardware upgrades & maintenance \$5600

Community Development & Services

2016-2017 Community Development and Services Account #0575

Total Appropriation Request -- \$41,488

Sub-accounts

0025 Planning Services	\$26,500
Contracted Planning services with Sebago Technics	
0030 Administrative Support	\$7,488
Department Support – 8 hours per week @ 18.00 (This person also works 16 hrs under Code Enforcement)	
0200 Supplies	\$500
0800 Ordinance Updates	\$5,000
Contracted Ordinance work with GPCOG	
0900 Advertising	\$2,000
Covers the cost of Planning Board hearing notices	_
1000 RTP Lake Region Bus	\$0
Support for Lake Region Explorer Bus- was \$5,000 in FY 2015-2016 Moved to TIF	

Fire - EMS Department

2016-2017 Fire and EMS Department Account #0600

Total Appropriation Request -- \$680,171

Sub-accounts

0025 Clothing Allowance

\$5,000

Uniforms, badges, patches, identification tags; shirts for members

0050 Operations \$25,000

Oxygen, Medical supplies, laundry, office supplies, light bulbs, miscellaneous hardware, new EMS requirements of Capnography and EMS drug boxes, increase in EMS supply cost & Med. Control doctor.

0075 Travel \$2,000

Expense reimbursements for travel associated with training, meetings, and other functions; attendance at National Chiefs' Conference

0100 Fire/Rescue Payroll

\$446,411

Chief, Full-time paramedic/firefighters, call and standby pay, administrative support, training pay

0150 Dispatch Services

\$30,741

Ongoing expenses related to contract for regional dispatch services with CCRCC

0200 Building Maintenance

\$21,750

General maintenance for buildings: includes electrical & building repairs, paint, floor waxing, alarm D2

0300 New Equipment

\$8,000

New equipment for Fire and Rescue – Gas meters, hose roller, hydrant boost valve

0325 Fuel - Gas, oil

\$13,000

Fire and Rescue vehicles

0340 Maintenance of Vehicles

\$36,000

All associated Fire and Rescue vehicle maintenance – adjust for expected issues in aging fleet

0350 Firefighter Equipment and Repairs

\$5,500

Repairs of all equipment that breaks or is lost during fire operations - hose, hand tools, electrical cords, generators, portable pumps, portable lights, chainsaws, fittings, EMS equipment, fire extinguisher use and refill

0355 Radio Repairs and Replacement

\$10,709

Radio repairs and batteries.

0400 Heating \$9,000

Lower cost of propane and increased insulation Heating for PSB & District II Fire Station CMP, Verizon, Fairpoint, Alarm Lines, TWC High Speed professional internet service-efficiency updates

0600 Maintenance Contracts and Licenses

\$6,350

Copier services, HVAC system heat service contract, Defibrillator(s) maintenance contract, annual EMS assessment, EMS license fees, Emergency Reporting, MEMSARS; requirement to put elevator back in service, contracts on cardiac monitor, stretcher maintenance.

0700 Health & Safety \$7,300

Hepatitis, TB, protective equipment, mask fitting HEPA 95 and SCBA, Job Placement assessments, physicals, Blood Borne Pathogen issues with laundry. 5-yr Fit for Duty; respirator clearance.

0800 Dues & Publications \$1,600

Trade journals, professional publications, legal newsletter, and organizational dues, new EMS protocol books, NFPA guidelines

1100 Training \$10,500

Training class registration fees, training equipment, officer development and leadership training, curriculum updates, mandatory trainings such as EMS protocol changes and new procedure updates, EVOC, AVOC, Pumps classes, reimbursement to members for EMT and FFI, II certification classes after they meet attendance requirements, Fire Attack School

1200 Fire Prevention \$1,300

Support materials for educational programs; updated codes purchases; smoke detectors

1300 Turnout Gear/Equipment

\$10,200

Need to maintain safety standards for turnout gear/inspections Vapor barrier inspections due this year.

1400 Air-Packs/SCBA \$4,800

Annual Flow Tests and safety checks by certified technicians for each pack; batteries for pack safety devices and voice emitters

Fire - EMS Department Cover Letter

8 February 2016

Mr. Willard, Members of the Board of Selectmen and Budget Finance Committee.

The Raymond Fire & Rescue Department 2016-2017 budget is a challenge to write to make it stay within the goals and direction of the BOS and still meet the needs of the public safety department. We worked on, as we have done in the past to find areas of cost control. Together we have reviewed the basic mission of the department and the needs for safety of our community and the department members. Due to the challenges of meeting our goals, safety standards, rising costs in some areas with falling costs in others, while proactively trying to meet the increasing challenges facing the department and changing citizen's needs we are not able to present a zero increase budget but feel our budget is realistic and will stay within LD1 limits.

The operations budget has been adjusted to include items such as the rising medical equipment cost, and the fact that the more hospitals are eliminating the one for one exchange of disposable medical equipment. The Maine Medical Center and Mercy Hospital are the only two where we currently can replace equipment used and that is scheduled to go away on July 1, 2016. On the average ALS call, we use \$24 of disposable supplies with an IV and fluid, cardiac monitor and airway adjuncts. In 2015 we had over 220 ALS calls alone.

Fuel costs once again appear stable and lower than last year, so we made appropriate reductions to this line item.

In the health and safety budget line we kept it at a flat level. The health and safety of our team is a high priority to help assure a ready and strong work force to perform risk management, medical interventions, inspections, and suppression duties.

The biggest challenge faced in the Fire and EMS service today is maintaining adequate staffing levels. Because of the expectations on all members and their required level of training, department personnel are expected to train the same as full time departments are, and we are already competing for their few hours of free time weekly. Members are now considered to be part-time or full-time employees! We have been members of the SMCC Live in Program since 2005, and since have expanded this program to our current level of having four students living in our stations during the school year. As a call company supplemented with a few full time employees, our on duty 24/7 paramedic responds to calls with members from the call company and per diem staffing. During last year's budget process we rolled out a two year pay adjustment plan to help adjust our current pay rates which are below the average of our neighboring departments. Some of our members, who work per diem shifts have opted to go to Frye Island, Windham or surrounding towns and receive on average two dollars more per hour. (Please see attachment for comparison / increase proposal) With the required mandated training to become a certified firefighter or Emergency Medical Technician it is difficult to find new members who want to donate the hundreds of hours in orientation and certification training before they can begin responding and earning money. Maine EMS, our licensing agency for the EMS personnel, has increased the required number of hours of training to re-license, effective on May 1, 2016. EMT's now have an additional 14 hours of training required and paramedic's hours have increased to 72 CEU's over three years. The maintenance of vehicles line has been increased as we went over the budget for this last year. The account covers mandated items such as NFPA Pump tests by a third party, testing of all ladders by a third party, replacement of tires, pump services and all large equipment repairs on equipment requiring Emergency Vehicle Technicians.

We added the 3% contracted increase in dispatch services, and placed the remainder which has been traditionally used for radio infrastructure into the radio account. The intent is this money is used for maintenance of our system.

The utilities line was adjusted to incorporate the cost of an additional phone line at East Raymond Station for the alarm system.

Fire prevention has been adjusted to incorporate the cost of the ongoing outreach efforts of the department. We attend many events and talk on risk reduction measures that the citizens may take to increase their survivability in a fire event, and prevention methodologies they can employ to keep themselves safer. These funds cover materials and hand-outs but does not include labor.

The SCBA account covers repairs and ongoing maintenance for our air packs. The pack are 2008 and accordingly require more frequent maintenance. As a firefighter safety measure, we change out over 175 batteries each quarter and that cost is included in this line.

The CIP for the department was reworked because the regional ambulance purchase agreement has expired and the towns in this group have not expressed interest in re-negotiating the contract. The vendor gave us on assessment for trading in our 2012 GMC rescue at about 30,000 dollars. We feel it is worth far more than that and recommend running it for two more years, as it is listed in the plan. We have adjusted the second ambulance as well, and added replacement of the 1989 tanker over the course of the five year CIP. This year's plan includes improvements to the Public Safety Building, as we discussed over the last year, to put a metal roof along with other needed repairs on the PSB. And you will see that we have included monies to continue to build for the ongoing ambulance replacement account in the CIP.

We hope this helps to clarify the request needs for this year. We will be scheduling an elected official's academy shortly and will post it as soon as we have a date.

Sincerely

Chief Bruce D Tupper

Raymond Fire Rescue Proposed Budget

RAYMOND FIRE RESCUE 2016 - 2017 PROPOSED BUDGET

pt.	Description	2014-2015	2015-2016	2016-2017	Difference
		Actual	Actual	Proposed	
00025	Clothing	\$5,000.00	\$5,000.00	\$5,000.00	\$0.00
	Uniforms, Badges, Patches, shirts & ID tags				
50	Operations	\$22,000.00	\$21,500.00	\$25,000.00	\$3,500.00
	Oxygen, Medical supplies, Office, laundry, Misc. hardware				
75	Travel	\$2,400.00	\$1,900.00	\$2,000.00	\$100.00
	Reimbursement for travel for training, meetings, Nat'l Chie		\$1,900.00	\$2,000.00	\$100.00
	Payroll	\$421,790.00	\$442,411.00	\$446,411.00	\$4,000.00
	Chief, FT FF/medics, call company and stand-by, Admin.	\$421,790.00	\$442,411.00	3446,411.00	\$4,000.00
	Includes 2% Medic FF Contractual adjustment.				
175	Dispatch Services	\$31,700.00	\$31,700.00	\$20.741.00	\$0E0 O
	CCRCC contract removed the infrastructure repair money p			\$30,741.00	-\$959.0
				\$21,400,00	ćn n
	Building Maint	\$17,000.00	\$21,400.00	\$21,400.00	\$0.0
	general maint, includes, electrical, repairs, floors, paint, et		ć7 750 00	¢0.000.00	6250.0
	New Equipment	\$8,000.00	\$7,750.00	\$8,000.00	\$250.0
	New equipment for fire & rescue	440.000.00	4	440.000.00	40.000.0
	Gas / Oil	\$18,000.00	\$15,000.00	\$13,000.00	-\$2,000.0
	Fire & Rescue vehicles, reduced based on last years consur	1.			
	Maint. Of Vehicles	\$30,000.00	\$30,500.00	\$36,000.00	\$5,500.0
	Maint. Of fire and rescue vehicles				
	FF Equipment & Repair	\$5,700.00	\$5,500.00	\$5,500.00	\$0.0
	Repairs for equipment				
	Radio Repairs & Replacement	\$10,000.00	\$9,750.00	\$10,709.00	\$959.0
	Repairs, and replacement of portable radios and batteries				
	Heating	\$12,000.00	\$9,500.00	\$9,000.00	-\$500.0
	D#1 & D#2				_
500	Utilities	\$26,966.00			
		includes addition	hal phone line fo	for D-2 alarm,	ower Elec.
	Electricity, Phones, Internet, alarm lines				
600	Maint. & License contracts	\$6,000.00			
	l am responding, Emergency Reporting, Copier		Alarm monitor [-2 , does not inc	lude
	Mowing contract for tower and PSB Front, need price)	(need Pricing)			
700	Health & Safety	\$7,300.00	\$7,300.00	\$7,300.00	\$0.0
	Immunizations, flu shots, JPA for new members				
	Dues & Publications	\$900.00	\$1,200.00	\$1,600.00	\$400.0
	Trade journals, Professional publications				
1100	Training	\$10,500.00	\$10,500.00	\$10,500.00	\$0.0
	Training classes, registrations fees, Officer development				
	Curriculum updates, mandatory trainings				
	EMT and FF1 & 11 classes reimbursed after completion				
	and attendance requirements				
1200	Fire Prevention	\$500.00	\$1,000.00	\$1,300.00	\$300.00
	Supplies for schools / daycares, public outreach and educa	ton			
1300	Turn-out gear / Equipment	\$9,300.00	\$10,200.00	\$10,200.00	\$0.0
	Need to maintain safety standards for turnout gear / inspe	ctions			
1400	Air Docks /SCDA	64 400 00	64 400 00	\$4.000.00	6400.00
	Air-Packs /SCBA	\$4,400.00		\$4,800.00	\$400.00
	Annual flow test and safety checks, batteries	repairs to the 24		6670 034 00	Ć12 244 04
	TOTALS	\$649,456.00	\$666,477.00	\$679,821.00	\$13,344.00

Animal Control

2016-2017 Animal Control Account #0750

Total Appropriation Request -- \$20,222 - Total from taxes \$16,222

(\$4,000 of the needed request will be taken out of the ACO account this year. State law requires that a portion of every dog license and dog fine is to go into a reserve account to be used only for Animal Control)

Sub-accounts

0025 Animal Control Account used to reduce appropriation		(\$4,000)
0100 Salaries		\$7,900
Animal Control Officer and assistant(s) @ \$11.35 hr		
0200 Uniforms		\$400
Shirts; patches; and badges; jacket		
0300 Equipment		\$500
Traps, snare loop, gloves, and rabies virus disinfectant, etc.		
1100 Mileage/Expense		\$5,300
Mileage	\$3,600	
Vet Bills & postage	\$1,400	
Training	300	
1300 Contract Services		\$6,122

Contract with Animal Refuge League:

\$1.38 per capita x 4436 (2010 estimated census) No increase

4 equal quarterly payments

Infrastructure

2016-2017 Infrastructure Account #0775

Total Appropriation Request -- \$ 21,816

Sub-accounts

0050 Street Lights \$21,816

Based on average monthly usage

Public Works

2016-2017 Public Works Account #0800

Total Appropriation Request \$690,790 Sub-accounts

0100 Salaries			\$260,191
Public Works Director/Road	Commissioner	\$69,643	
Crew Person #1 (Foreman)	21.10/hr @ 40 hrs/week	\$43,888	
Crew Person #2	17.88/hr @ 40 hrs/week	\$37,191	
Crew Person #3	17.88/hr (a) 40 hrs/week	\$37,191	
Crew Person #4	17.88/hr (a) 40 hrs/week	\$37,191	
Overtime		\$14,015	
125 hours per position for ov	ver time	Ź	
Seasonal labor request: 2 40	-hr people for 16 weeks as summer help @ \$15/hr	\$19,200	
Administrative Support	18.00/hr @ 2 hrs/wk	\$1,872	
0200 Uniforms, Safety Shoe	es		\$3,500

0225 Materials \$15,000

Gravel, culverts, cold patch, hay, seed, erosion control, signs, and posts

Note: This account includes gravel, culverts and erosion control supplies that are necessary to accomplish **routine** road maintenance.

0230 Street Signs \$5,500

This account is used for street sign maintenance

0250 Road Salt \$60,000

FY2015/2016 GPCOG bid is currently \$59.29 per ton (last year was \$56.93/ton)

0300 Shop Supplies, Safety Equipment

\$4,500

Shop supplies, gloves, hard hats, safety vests, office supplies, cleaning supplies & safety gear -includes chainsaws, work signs, traffic cones

0350 Equipment Maintenance

\$39,625

Oil changes, tires, breakdowns, cutting edges, nuts, bolts, wiring, and other parts; subcontracted repairs

0400 Gas/Diesel \$29,000

Fuel for two heavy dump trucks, four light trucks, backhoe, and grader

0500 Utilities-Phone/CMP \$4,000 Electricity for the Salt Shed; Telephone; Cell Phones 0600 District One – PW \$5,000 Heat and electricity at 47 Main Street Building 0700 Building Maintenance \$7,100 Electricity, heat, & routine maintenance for the Public Works building 1100 Travel and Training \$400 Safety training, equipment operator training, pavement management, and general maintenance programs 1310 Snow Removal Contract \$185,420 Budget request reflects no increase. 1320 Striping \$17,554 Double yellow line striping and fog lines on 25 miles of road \$4,300 1325 Roadside Mowing Subcontracted normal mowing of town roadsides and specific area projects requiring heavy cutting \$6,000 1370 Subcontracting To accomplish necessary work that the public works crew cannot complete due to time restraints and lack of equipment - such as catch basin cleaning, mowing and bushhogging 1380 Rental Equipment \$2,500 Rental of special equipment not owned by the Town 1390 Winter Sand \$41,200

Public Works Budget Request

2016-2017 Budget Draft Public Works

Public Works 0800

The Public Works general operating budget will stay the same as last year with the exception of two accounts:

0100 Wages

An Administrative Support person has been added for 2 hours per week @ a maximum of \$18/hr.

1380 Equipment Rental

We use this account to rent equipment that the department does not own. The actual amount has been trending between \$2,000 and slightly over \$3000. I would like to add \$1500.00 to that account.

I am in the middle of renewing the plow contract with P&K Sand/Gravel with hopes of reducing the amount of the contract, or at worst, keep it flat. I am going to use the current number for a place holder until this is resolved.

0100 add \$1872 1380 add \$1500 total increases \$3372

Solid Waste

2016-2017 Solid Waste Account #0900

Total Appropriation Request -- \$316,262

Sub-accounts

0400 Pine Tree Waste - Recycling Pickup and Hauling Contract

\$127,381

Per negotiation with Pine Tree – 0.6% increase for FY2016-17. Offers Single-Stream (Zero-Sort) & curbside cardboard recycling

1325 Pine Tree Waste - Roadside Pickup Contract

\$127,381

Per negotiation with Pine Tree -0.6% increase for FY2016-17.

1335 MMWAC Tipping Fee

\$61,500

Pine Tree Waste Agreement



Don Willard Town Manager don.willard@raymondmaine.org

Town Office 655-4742 Fax 655-3024

Assessing Extension 25
Code Enforcement Extension 42

Fire/Rescue/Dispatch (non-emergency) 655-7851

Public Works Garage 655-2018

February 25, 2014

Stu Axelrod Market Area Manager Casella Waste and Recycling 87 Pleasant Hill Road Scarborough, ME 04074

RE: Solid & Waste Recycling Contracts

Dear Stu:

I am writing in follow up to our recent discussions regarding the revision and extension of the Solid Waste and Recycling contract between Pine Tree Waste, Inc. (Casella) and the Town of Raymond. The present five (5) year contract, which commenced on July 1, 2010 and had a termination date of June 30, 2015, shall be extended by mutual agreement of the parties for a two year period ending June 30, 2017 with the option for two (2) one-year extensions if so desired and negotiated by the parties.

The last year of the current contract will be adjusted by a 3% cost increase, as originally agreed. The two (2) one-year extensions will be adjusted annually by the actual year end CPIU Northeast Region Escalator, but not to exceed 3%. Additionally, the Town agrees to open the contract if requested to discuss service improvements including the institution of a CART (automated pickup) program and/or to adjust the days of service up to a five (5) day (Monday-Friday) collection cycle.

Thank you for your ongoing fine service. I look forward to our continued positive relationship in service to the citizens of Raymond.

Sincerely,

Don Willard Town Manager

Accepted by: __

Brian Oliver, Regional Vice President

Date: 2/25/14

Cc: Board of Selectmen

Budget-Finance Committee Nancy Yates, Finance Director Nathan White, Public Works Director

* 401 Webbs Mills Rd * Raymond, ME 04071 * WWW.RAYMONDMAINE.ORG *

Employee Compensation & Training

2016-2017 Employee Compensation and Training Account #1100

Total Appropriation Request -- \$14,989

Sub-accounts

0500 Merit Increases \$4,989

Based on a 0.6% CPI increase. This amount does not include individuals already getting an increase in the proposed budget, such as those covered under the collective bargaining unit, or others receiving special adjustments as outlined in the budget proposal. It does include corresponding Social Security match and ICMA match, if applicable.

1100 Training \$10,000

Covers a wide variety of non-department specific trainings as recommended by the Technology Committee

Training Proposal

Re: Fwd: Fwd: Training proposal

imap://mail.raymondmaine.org:143/fetch>UID>/Sent>4739?h...

Subject: Fwd: Training proposal

Date:Wed, 3 Feb 2016 14:00:47 -0500

From: Kevin Woodbrey < kevin.woodbrey@raymondmaine.org>

To:Don Willard don.willard@raymondmaine.org

Hi Don,

Here is our recommendation for training.

Kevin

----- Forwarded Message ------

Subject:Training proposal

Date: Wed, 3 Feb 2016 13:01:38 -0500

From:Laurie Forbes <rforbes1@maine.rr.com>

To:Kevin Woodbrey <kevin.woodbrey@raymondmaine.org>

Bottom line:

The town should budget around \$10,000 for FY16/17 to cover 1) the cost of a professional training vendor; 2) whatever additional costs are associated with any training that vendor doesn't provide.

After considerable research, we recommend contracting with the training firm lynda.com at their "Enterprise" level, which is presently \$7500 per year for up to 50 people for an unlimited number of courses. A price increase for the upcoming year is likely, but the vendor has not yet released that information.

From the sales rep:

"At the moment you can get lyndaEnterprise for \$7,500/year for up to 50 employees. We anticipate an increase that I will know more about later this month. As of now all of our licensing options include unlimited consumption of content. So, the example you provided makes perfect sense. We currently have over 4,000 courses. I have made a note to update you on Enterprise prices once I learn more about them."

Based upon their increases for other courses and programs over last year's prices, this should be no more than 5%, or \$7875.

Rationale:

Below is a list of training needs, where those addressed by lynda.com are indicated with an asterisk. When an organization is serious about skills acquisition and their demonstrated mastery, especially in a merit-based environment, there should be an equitable and consistent way to measure individual progress and results. A highly-regarded training expert such as lynda.com provides such tools for the courses it offers.

http://www.lynda.com/features-and-benefits

List of training needs for Town of Raymond:

Besides these, note that lynda.com also provides courses in many other areas including business and management skills, which would support individualized personal development plans consistent with a "merit pay"

1 of 2 2/10/2016 11:33 AM

approach to compensation.

General:

- Town personnel and other policies
- Statutory responsibilities and requirements (federal, state, local)
- Safety & security (door locks, security system, cameras, lighting)
- Team-building and interpersonal skills

General Office:

- Security (desktop, online)
- * Windows
- * Office applications (Microsoft and LibreOffice)
- * Browsers (Internet Explorer, Firefox, Chrome, Safari)
- * E-mail clients (Thunderbird, Outlook, etc.)
- Basic computer hardware navigation, terminology, standard operations and conventions
- Mobile devices (same)
- Photocopier, plotter, printers, voting machine, etc.
- Phone system

Specific Office:

- NDS
- TRIO
- Payroll
- State (MOSES, CVS, etc.)
- Pontem
- Vision
- WebQA
- * Drupal
- * ESRI
- * Trimble
- * AutoDesk
- * Adobe (Acrobat, PhotoShop, InDesign, etc.)

2 of 2

2/10/2016 11:33 AM

Consumer Price Index (CPI)

Bureau of Labor Statistics Data

Page 1 of 2



Follow Us' | What's New | Release Calendar | Site Map

Search BLS.gov Economic Releases Students

Databases, Tables & Calculators by Subject

FONT SIZE: - +

Change Output Options:

Subjects

From: 2005 V To: 2015 V

Publications

☐ include graphs ☑ include annual averages

More Formatting Options

Data extracted on: January 20, 2016 (11:46:35 AM)

Consumer Price Index - All Urban Consumers

Series Id: CUURA103SA0, CUUSA103SA0

Not Seasonally Adjusted

Boston-Brockton-Nashua, MA-NH-ME-CT Item: All items

Data Tools

Base Period: 1982-84=100

Download: 🔃 🗯

Year	Jan	Feb	Mar	Apr	May	Jun	Jul	Aug	Sep	Oct	Nov	Dec	Annual	HALF1	HALF2
2005	211.3		214.2		214.6		217.2		220.1		218.6		216.4	213.9	218.9
2006	220.5		221.3		222.9		225.1		224.5		223.1		223.1	222.0	224.2
2007	224.432		226.427		226.247		226.929		227.850		230.689		227.409	225.910	228.909
2008	231.980		233.084		235.344		241.258		238.519		232.354		235.370	234.239	236.502
2009	230.806		232.155		231.891		233.018		236.596		236.589		233.778	231.802	235.754
2010	237.266		237.986		238.083		236.132		236.474		238.103		237.446	237.683	237.209
2011	239.814		242.787		244.574		244.256		245.310		245.030		243.881	242.761	245.001
2012	245.891		247.166		246.582		246.326		249.488		249.929		247.733	246.583	248.883
2013	249.957		250.835		250.036		251.067		251.918		252.230		251.139	250.368	251.909
2014	253.123		254.982		255.209		255.296		255.878		256.262		255.184	254.619	255.750
2015	254.556		257.013		256.839		256.999		256.643		258.407		256.715	256.376	257.055

12-Month Percent Change Series Id: CUURA103SA0, CUUSA103SA0

Not Seasonally Adjusted

Boston-Brockton-Nashua, MA-NH-ME-CT Area:

All items Base Period: 1982-84=100

Download: 🔳 💥 🕸

Year	Jan	Feb	Mar	Apr	May	Jun	Jul	Aug	Sep	Oct	Nov	Dec	Annual	HALF1	HALF2
2005	1.4		2.6		2.8		4.0		4.9		3.3		3.3	2.5	4.1
2006	4.4		3.3		3.9		3.6		2.0		2.1		3.1	3.8	2.4
2007	1.8		2.3		1.5		0.8		1.5		3.4		1.9	1.8	2.1
2008	3.4		2.9		4.0		6.3		4.7		0.7		3.5	3.7	3.3
2009	-0.5		-0.4		-1.5		-3.4		-0.8		1.8		-0.7	-1.0	-0.3
2010	2.8		2.5		2.7		1.3		-0.1		0.6		1.6	2.5	0.6
2011	1.1		2.0		2.7		3.4		3.7		2.9		2.7	2.1	3.3
2012	2.5		1.8		0.8		0.8		1.7		2.0		1.6	1.6	1.6
2013	1.7		1.5		1.4		1.9		1.0		0.9		1.4	1.5	1.2
2014	1.3		1.7		2.1		1.7		1.6		1.6		1.6	1.7	1.5
2015	0.6		0.8		0.6		0.7		0.3		0.8		0.6	0.7	0.5

TOOLS Areas at a Glance CALCULATORS Inflation Location Quotient HELP Help & Tutorials INFO What's New Careers @ BLS RESOURCES Inspector General (OIG) Budget and Performance

http://data.bls.gov/pdq/SurveyOutputServlet

1/20/2016

Cemeteries

2016-2017 Cemeteries Account #1200

Total Appropriation Request -- \$27,164

Sub-accounts

1300 Contract Services \$22,379

Cemetery mowing, including pre-season clean-up	\$21,979
Veterans' flags	\$400

1400 General Maintenance, Repair, and Supplies

\$4,200

In addition to usual repair and maintenance, stones are being straightened and repaired as the budget allows. In FY 2016-2017, \$1,400 is included for excavating, stumping, & cleaning up the new section of the Raymond Hill Cemetery

1500 Software Maintenance

\$585

Pontem cemetery management software - annual maintenance

Cemeteries Budget Details and Projections

Cemetery Budget

		FY 2014-15					FY 2015-16				FY 2016-17			
	Budget	Actual	Difference	Notes		Budget	as of 1/15/2016	Difference	Notes		Budget	Actual	Difference	Notes
Maintenance	\$4,000.00		\$2,920.06			\$4,000.00		\$3,646.83						
- Elaine Walston		\$392.94					\$153.75				\$400.00		\$400.00	
- Richard Sanborn		\$140.00					\$175.00				\$300.00		\$300.00	
- Stone Repair		\$140.00		2 broken finials			\$0.00				\$2,000.00		\$2,000.00	
- American Legion for Veteran's Flags		\$400.00									\$400.00		\$400.00	
- Supplies		\$7.00					\$24.42		Measuring Tape		\$100.00		\$100.00	
Mowing (Contract Services – IDS)	\$12,760.00	\$10,959.96	\$1,800.04	\$913.33 per month		\$16,048.00	\$10,827.00		\$1,804.50 per month (new 3 year contract)		\$21,978.84		\$21,978.84	\$1,831.57 per month
Pontem Software		\$2,025.00	-\$2,025.00	Purchase Database Module				\$0.00			\$585.00		\$585.00	Annual Maintenance
Raymond Hill Cemetery – New Section	\$2,500.00	\$3,245.00	-\$745.00	Survey & Engineering			\$2,980.00	-\$2,980.00			\$1,400.00		\$1,400.00	Excavating, Stumping & Cleanup
Total	\$19,260.00	\$17,309.90	\$1,950.10			\$20,048.00	\$14,160.17	\$5,887.83			\$27,163.84	\$0.00	\$27,163.84	

		FY	2017-18			FY	2018-19	
	Budget	Actual	Difference	Notes	Budget	Actual	Difference	Notes
Maintenance								
- Elaine Walston	\$400.00		\$400.00		\$400.00		\$400.00	
- Richard Sanborn	\$300.00		\$300.00		\$300.00		\$300.00	
- Stone Repair	\$2,000.00		\$2,000.00		\$2,000.00		\$2,000.00	
- American Legion for Veteran's Flags	\$400.00				\$400.00			
- Supplies	\$100.00		\$100.00		\$100.00		\$100.00	
Mowing (Contract Services – IDS)	\$22,308.48		\$22,308.48	\$1,859.04 per month			\$0.00	\$??? per month (new 3 year contract, add new section of Raymond Hill Cemetery)
Pontem Software	\$4,385.00		\$4,385.00	Buy GIS Mapping & annual maintenance	\$845.00		\$845.00	Annual Maintenance
Raymond Hill Cemetery – New Section	\$10,000.00		\$10,000.00	Grading, loam, seed, etc				
Total	\$39,893.48	\$0.00	\$39,493.48		\$4,045.00	\$0.00	\$3,645.00	

American Legion Flags

Naples, Cosco, Pizzpinović Post 155 I.O. Eleo 164 Hafeles, Me, 01955



2016-2017

To The Town of Raymond

The Naples Casco Raymond American Legion Post 155, would like to request from the Town of Raymond \$400.00. This is for the Memorial Day observance. This money is for flags that we put on Veteran's graves.

Thank you in advance for serving our Veteran's.

For God and Country

Ronald Edson

Commander

Parks/Recreation

2016-2017 Parks/Recreation Account #1250

Total Appropriation Request -- \$15,788

Sub-accounts

0300 Parks Materials, Maintenance, Equipment		\$2,500
Materials, Maintenance, Equipment		
1300 Contract Services		\$8,688
Portable toilets	\$3,938	
Mowing	\$4,750	
1350 Raymond Baseball		\$1,000
Requested by Raymond Baseball		
1375 Raymond Rattlers		\$1,600
Requested by Raymond Rattlers		
1400 Camp Agawam – Mowing soccer field		\$2,000
Requested by Raymond Rec Fields used by Raymond Soccer		

Raymond Baseball

DE.	Raymond	Pacaball	Softhall	Budget
KE:	Kavmond	Baseban	SOITDAIL	Runger

imap://mail.raymondmaine.org:143/fetch>UID>/INBOX>2898...

Hi Nancy,

I spoke with our President, Bill Diffenderfer about this, and yes, Raymond Baseball Softball would again like to be considered for \$1,000 in Town funding for the 2016-17 fiscal year.

We have a Board meeting tomorrow night, where we will be reviewing and hopefully approving our budget for the upcoming season. I will provide a copy to you on Thursday, once it has been approved.

Thank You,

Walt Manchester

Treasurer, Raymond Baseball Softball

1 of 1 2/9/2016 4:55 PM

Raymond Baseball & Softball

2/11/2016

Raymond Baseball and Softball - Proposed 2016	Season Budget	
Approved 2/10/16 at RBBSB Board Meeting		
	Actual	Proposed
Income	for 2015	2016 Budget
Player Registrations	5,805	5,800
Team Sponsors - Local Businesses	3,550	3,000
Concession Stand Net Income	502	1,500
Fund Raising Events	513	1,200
Town of Raymond Appropriation	1,000	1,000
Fence Sign Renewal Fees	250	250
Donations	-	300
Picture Sale Income	-	100
Total Income	\$ 11,620	\$ 13,150
Expenses		
Hats and Uniforms	3,963	4,000
Equipment	937	3,000
League Fees and Insurance	1,818	1,800
Umpire Fees	1,170	800
Field Improvements & Maintenance	876	1,500
Training for Coaches	-	250
Sponsor Plaques	338	300
Trophies	300	300
Electricity	302	300
Administrative Costs	461	500
Bank and Paypal Fees	45	100
Closing Ceremonies	125	-
Contingency	115	300
Total Expenses	\$ 10,449	\$ 13,150
Net Income	\$ 1,171	\$ -
In the 2015 Season, 109 Raymond children parti	cipated in the T-Ball,	
Baseball and Softball programs.		

Raymond Recreation Association

Hi Nancy,

Raymond Recreation Association respectfully requests 2016 - 2017 appropriations money for mowing at Agawam soccer fields. .

Thank you so much - we very much appreciate the Town's assistance.

Sincerely,

Beth Clark President, Raymond Rec. Assn. 207-650-1046

Raymond Rattlers

Dear Nancy,

Below is a list of information that you require for the 2016/2017 budget.

Expenses:

Liability Insurance	\$600
---------------------	-------

Groomer repairs \$2,500

Postage \$300

Trail Maintenance \$5,000

Charity Donations \$300

Equipment Purchase \$15,000

We are requesting \$1,600.

If you have any questions please contact me at 776-5489.

Sincerely,

Larry Wood President

Raymond Village Library

2016-2017 Raymond Village Library Account #1275

Total Appropriation Request -- \$60,500

Sub-accounts

0100 Library \$60,000

2015-2016 Appropriation was \$55,000

0200 Library Maintenance

\$500

Library maintenance expenses per Town/Library Agreement

_

Raymond Village Library Request

Fwd: RVL 2016 Budget Proposal

imap://mail.raymondmaine.org:143/fetch>UID>/INBOX>2845...

Subject:RVL 2016 Budget Proposal **Date:**Fri, 22 Jan 2016 19:31:51 +0000 (UTC)

From:Emily Allen <em 76@yahoo.com>
Reply-To:Emily Allen <em 76@yahoo.com>

To:Don Willard don.willard@raymondmaine.org

Hello! Elissa Gifford informed me I should email you RVL's budget proposal, request cover letter and projected financials, which I have attached here. Please do let me know if you need anything else from us or if you'd like me to bring you a signed copy in person. If you could just send me a confirmation email that this has been received by the town in proper form by the due date that would be terrific.

Additionally, we are hoping to be on the Feb. 29th presentation schedule if at all possible. Please let me know if there is someone else in particular I should contact to request that.

Thank you so much, Emily Allen Co-President of the Board of Trustees Raymond Village Library

1 of 1 1/22/2016 3:22 PM

January 22, 2016

Don Willard Raymond Town Manager 401 Webbs Mills Road Raymond, ME 04071

Dear Mr. Willard,

Please find Raymond Village Library's FY 2016-2017 budget proposal enclosed, along with our Profit & Loss statement showing actual numbers for FY'14/'15, budgeted and YTD FY'15/'16 and projected FY'16/'17. In our attached proposal we are asking for \$60,000, approximately the same we asked for last year. Based on our continued statistical growth demonstrating high community demand we believe it is a logical amount to request.

Last year the town awarded RVL \$55,000, entrusting the Board to in turn invest it in making the library even more of a community hub and place of educational possibilities with deep connections. As you will see in our enclosed budget proposal, that is exactly what the Board is doing.

We are cutting costs and raising money, as documented in our projected financials. We are streamlining and reexamining our procedures. There are some areas we can build on and we hope the town will support us again in achieving our goals.

The Board of Trustees believe the town's return on investment in the library is demonstrated through a more attractive community and a more inviting place to live with more to offer our citizens of all ages.

Thank you for your time and consideration.

Sincerely,

Emily Allen RVL Co-President On Behalf of the Board of Trustees of the Raymond Village Library

Enclosure

Raymond Village Library 2016-2017 Budget Proposal

Last year the Board of Trustees of Raymond Village Library laid out a proposal of achievable goals in line with our Strategic Plan and asked the Raymond taxpayers to help us realize them. We explained that our services had expanded and we were incurring unsustainable budget shortfalls driven from greater patron demand. We gratefully accepted their increased contribution and are proud of all that has been accomplished at RVL so far this year.

2015-2016 Funding Request and Subsequent Actions

Raymond Village Library was awarded \$55,000 of the \$60,195 requested for the year. This funding allowed the Board to immediately begin implementing our promised goals.

- 1. We hired a technology liaison. Due to the public's increasing need for RVL to have a strong digital presence, it was imperative for the library to hire our own tech support. This lessened the burden on the town's tech department who had been acting as our sole support. Our new tech consultant liaises with the town, clarifies and troubleshoots reports, assists with the donor database and is helping the library's tech committee develop a sustainable and affordable technology plan.
- 2. Overall support staff hours were raised by creating a third position and increasing the Youth Services Assistant's hours. We reached our Strategic Plan goal of always having two trained staff on the premises, and gave staff enough time to address patron-driven requests such as the significant increase in Interlibrary Loans (58% more year over year). We also made progress towards improving our salary competitiveness.
- 3. We developed and cultivated a new donor database. We completed our very first email appeals as well as fine-tuned our donor list to target the right audience for our snail mail Annual Appeal. As of 1/15/16, two and a half months after the Appeal letter was mailed, we have raised \$17,200 of our budgeted \$28,000, nearly what we had raised from the Appeal for all of last year. Simultaneously, due to the new database and some strong community connections, we reduced our Annual Appeal expenses by about \$800 year over year.
- 4. Sparked by a turnover in Treasurers we have had the unanticipated opportunity to reexamine our financial procedures. In this FY'15/'16 we reached into neighboring towns to develop relationships with a payroll company, a bookkeeper and a new tax accountant. Not only has this helped to better organize our QuickBooks accounting and bill paying systems, but it has freed the Treasurer to concentrate on our overall fiscal picture in order to gain better traction moving us forward.
- 5. We redoubled our fundraising efforts and have been rewarded with a growing amount of generous grants and donations. Additionally, our 2016 schedule contains numerous new fundraising events such as a night with best-seller Tess Gerritsen, a summer music series and a kid's paint class during school vacation week.

Year Over Year Statistics

TOTALS 2013-2	014	TOTALS 2014-20	015	Percent Increase/Decrease
Days Open	160	Days Open	200	20%
Circulation	23,262	Circulation	26,323	12%
Patrons	14,796	Patrons	14,099	-5%
New Patrons	167	New Patrons	176	5%
Computer Use	1,091	Computer Use	1,268	14%
ILLs	154	ILLs	364	58%
Adult Programs	33	Adult Programs	52	37%
# Attendees	599	# Attendees	635	6%
Children's Programs	90	Children's Programs	106	15%
# Attendees	2,395	# Attendees	2,396	0%

Thanks to our collaborative and creative Library Director and staff, RVL continues to expand services across all aspects of Raymond life. This is not entirely reflected in the above chart as, due to a lack of open space at the library, almost our entire 2015 Summer Reading Program was held at the Public Safety building and none of those patrons were counted. Over 700 people attended the summer program, which was focused on connecting kids with local Raymond "Superheroes". The Board strongly believes in the vision of a library-based community space that can fit every program and person. We are in the initial stages of exploring options for expanding our facility which will make RVL even more of an asset for Raymond.

2016-2017 Funding Request

This year we ask the taxpayers of Raymond to continue supporting the library as a shared space of community involvement. While the Board has budgeted itself to raise \$42,000 next year, we are asking for \$60,000 from the town. It is what we asked for last year and the Board continues to have solid reasoning behind the request.

Water damage to the back wall of the library needs to be addressed and we would like to continue to make progress on competitive compensation for the staff. Also, this will be the first year budgeting for the bookkeeper, payroll company and tax accountant, three things we feel we cannot be without in order to attract a qualified, yet usually very busy, volunteer Treasurer. Additionally, we need to expand our audiobook and dvd sections in order to respond to their popularity. We have added the costs of putting those into circulation onto our Books budget line.

Summary

We are a strong team dedicated to shaping the future of our library. Our efforts to streamline our procedures and deepen our connections in order to strengthen the Board, provide continuity and spur fundraising are coming to fruition. We ask you to continue to support our endeavors. Together we are building a Raymond Village Library that meets the demands of our community and helps Raymond be a better place to live for all ages into the future.

		ACTUAL	Budget	ACTUAL	Proposed
		FY14-15	FY15-16	YTD FY15-16	FY16-17
		July 1 - Jun 30		July 1 - Jan 15	
	nary Income/Expense				
	come Fund Raising				
-	Annual Appeal	10.077.72	28,000.00	47 004 46	20,000,0
	Other Fundraising	18,977.73		17,224.16 5,558.99	28,000.0
	Total Grants/Special Donations	11,126.21	10,700.00		11,000.0
+	Total Fund Raising	00 400 04	00 700 00	3,005.00	3,000.0
	Total Fund Raising	30,103.94	38,700.00	25,788.15	42,000.0
+	Interest income	680.71	25.00	984.80	25.0
	Investment Income	3,471.25	6,000.00	89.20	3,500.0
	Other Income	124.99	0,000.00	00.20	0,000.
	Raymond Funds	40,000.00	55,000.00	55,000.00	60,000.0
	tal Income	74,255.90	99,725.00	81,862.15	105,525.0
	ar moonio	14,200.00	39,723.00	01,002.10	100,020.0
Ex	pense				
	Facilities and Equipment				
	Building Maintenance	806.44	800.00	474.71	1,100.0
	Capital Improvements				1,500.0
	Furniture & Equipment Expense	137.83	100.00	109.98	150.0
	Property & Liability Insurance	2,468.00	2,500.00	2,537.00	2,500.0
	Total Facilities and Equipment	3,412.27	3,400.00	3,121.69	5,250.0
	Fundraising Expenses				
	Annual Appeal Expenses	1,594.39	2,100.00	762.73	1,600.0
	Other Fundraising Expense	512.00	800.00	619.09	800.0
	Total Fundraising Expenses	2,106.39	2,900.00	1,381.82	2,400.0
	Media & Programs	- A	-,,,,,,,,,,,,,,,,,,,,,,,,,,,,,,,,,,,,,,		
-	Books/Audios/Videos/Magazines	8,945.17	9,000.00	8,799.53	12,500.0
	Programs	796.69	750.00	566.02	750.0
	Total Media & Programs	9,741.86	9,750.00	9,365.55	13,250.0
	Operations				,
	Technical Support		1,500.00	400.00	1,500.0
	Bookkeeping/Taxes		.,		1,000.0
	Publicity Expenses	237.18	400.00	224.35	400.0
	Computer Expense	1,035.97	250.00	0.00	250.0
\Box	Postage & Printing	249.26	400.00	251.36	400.0
$\pm \pm$	Service Charge Expense	20.00	100.00	272.84	100.0
	Supplies	1,260.86	1,500.00	1,060.68	1,500.0
	Total Operations	2,803.27	4,050.00	2,209.23	5,050.0
	Other Expenses	_,500.27	.,500.00	_,200.20	5,000.
	Miscellaneous Expenses	48.00	100.00	60.00	100.0
	Other Expenses - Other	112.00	100.00	240.94	100.0
1	Total Other Expenses	160.00	100.00	300.94	100.0
	Payroll Expenses	100.00	.00.00	000.0-1	100.0
	Payroll taxes				
	Salary				
	Worker's Comp. Insurance				
	Payroll Expenses - Other				
1	Total Payroll Expenses	62,825.21	74,770.00	39,425.32	75,220.0
	Staff Development	80.00	350.00	35.00	350.0
	Jtilities Expense	30.00	000.00	33.00	330.0
	Electricity	1,943.77	2,200.00	1,030.38	2,000.0
++	Heat expense	1,793.85	1,800.00	585.43	1,500.0
	Telephone Expense	290.80	400.00	348.86	450.0
7	Total Utilities Expense				
	al Expense	4,028.42	4,400.00	1,964.67	3,950.0
		85,157.42	99,720.00	57,804.22	105,570.0
	dinary Income	(10,901.52)	5.00	24,057.93	(45.0
t Incon	пе	(10,901.52)	5.00	24,057.93	(45.0

Capital Improvements

2016-2017 Capital Improvements Account # 1500

Total Appropriation Request -- \$986,772

Sub-account

<u>0250 Public Works – Equipment Reserve</u> \$85,000 Planned replacement of major Public Works equipment 0350 Public Works Paving/Road Reserve *\$275,000* Appropriation for road work/paving maintenance. 0400 Municipal Facilities Maintenance/Improvements \$25,000 To allow for improvements/major repairs to municipal facilities 0500 PSB Bond Payment \$110,772 Payment # 14 to support debt service on the 2002 Series F, fifteen (15) year \$1,595,351 bond for the purpose of building the Public Safety Building. This debt will be retired FY 2017-2018. 0650 Fire Department Equipment/Facilities Reserve for replacement of Fire Department major equipment – additional request in FY 2016-2017 for roof replacement on Public Safety Building. 0725 2015 Bond for Fire Truck & Sand/Salt Shed \$105,000 Second year of principal payments on ten year, \$885,000 bond. Final payment is due FY 2024-2025.

0750 2013 Road Construction Bond

\$236,000

Second year of principal payments on ten year, \$2,000,000 bond. Final payment is due FY 2024-2025.

Raymond Fire Rescue Department - 5 year plan

RAYMOND FIRE RESCUE DEPARTMENT PROPOSED CIP BUDGET 5 YEAR PLAN 2016-2021

A	1 84:1: /٧		LD CII DODGLI .		1		2047 2040	2040 2040	2040 2020	2020 2024
Apparatus	Make / Year	Expected Replacement Date	Purchased from:	Price Paid	Replacement	2016 – 2017	2017 – 2018	2018-2019	2019-2020	2020-2021
					Cost- Today					
Rescue 1	2014 Ford E450	6 years	PL Custom	170,000.00	180,000.00				\$75,000.00	
Rescue 2	2012 Chevy 4500	6 years	PL Custom	168,000.00	180,000.00		\$75,000.00	\$190,000.00		\$190,000.00
Engine 1	2004 E-1 Typhoon	2024	E-1 Demo	375,000.00	600,000.00					
Engine 2	2015 Pierce	2035	Pierce	145,000.00	440,000.00					
Tank 1	1997 International	2022	Demo-	220,000.00	300,000.00					
Tank 2	1989 Freightliner	2019 or earlier	Tractor Trailer- rehab to	118,000.00	300,000.00				\$300,000.00	
Utility 7	2003 Ford 550	2023	E-1	112,813.00	160,000.00					
Squad 8	1999 Freightliner	2029- redone in 2014	EVI Rescue	46,000.00	200,000.00					
Marine 1	28' Ambar 2 - 125 HP		State Surplus	14,132.00	250,000.00					
Marine 2	19" Whaler- 70 HP		State Surplus	600.00	15,000.00					
Service Truck 2	2005 Ford 150	needs replacement	State Surplus	5,500.00	28,000.00					
Unit 10	2015 Chevy Tahoe	2030	Quirk Augusta	34,000.00	40,000.00					
Utility 5	2000 Ford 250	2025	State Surplus	5,200.00	38,000.00					
ATV	2013 Polaris		Rochester Motor Sports	7,475.00	7,500.00					
Forestry Trailer	2012 Tailwind		Lee's Family Trailer	5,000.00	12,000.00					
Apparatus Totals						\$75,000.00	\$75,000.00	\$190,000.00	\$375,000.00	\$190,000.00
Facility Needs						PSB Bond Retires				
District #1	Built in 2002									
Roof Replacement & General Upgrades						\$250,000.00				
Projected CIP Needs						\$325,000.00	\$75,000.00	\$190,000.00	\$375,000.00	\$190,000.00
					From Reserve	-\$175,000.00		(take from reserve)		(take from reserve)
Equipment Needs	Yearly PM Test & Cost	Qty.	Replacement	Cost Each	Total 16-17 Ask	\$150,000.00				
Cardiac Monitors	PM agreement in place		2 every 10 years	32,000						
Stretchers	Annual Certification	2	2 every 12 years	14,000						

275,000.00 Currently in Fire Dept. CIP Reserve

^{-4,000.00} Towns cost for matching hose grant

^{-75,000.00} Designated for Rescue Reserve

^{-10,000.00} Designated for T 1 rehab

^{-7,500.00} Designated for Marine 1 painting

^{178,500.00} CIP Balance

County Tax

2016-2017 County Tax Acct # 2000

Total Appropriation Request -- \$676, 263

Sub-accounts

0110 County Tax Payment

\$676,263

Final County tax for 2016-2017 is an increase of \$28,299 (4.37%) over the 2015-2016 amount of \$647,964.

Cumberland County Taxes

FY2016 COUNTY OF CUMBERLAND-

Final Valuation

The tax distribution schedule describes the amount of tax required from each municipality based on their equalized valuation to provide the revenue necessary for county operations. Previous year information is provided for comparison purposes. The tax calculation table at the bottom of the schedule shows the factors of expenditures revenues, and surplus used to calculate the amount of county property tax assessed on the real and personal property in each municipality.

The State of Maine Valuation for 2016 shows overall County increase of Valuation Grow

Tax Distribution Schedu	ile		K			
	1.97%		3.62%			
				Val		Percent
	State 2015		State 2016	Change		Tax
Town	Valuation	2015 Tax	Valuation	%	2016 Tax	Change
Baldwin	146,000,000	99,264	147,150,000	0.8%	99,688	0.43
Bridgton	961,500,000	653,709	942,750,000	-2.0%	638,665	-2.30
Brunswick	2,000,400,000	1,360,042	2,082,600,000	4.1%	1,410,855	3.74
Cape Elizabeth	1,723,250,000	1,171,612	1,840,800,000	6.8%	1,247,048	6.44
Casco	645,350,000	438,764	640,200,000	-0.8%	433,703	-1.15
Chebeague Island	194,350,000	132,136	193,650,000	-0.4%	131,188	-0.72
Cumberland	1,099,350,000	747,431	1,144,550,000	4.1%	775,374	3.74
Falmouth	2,141,950,000	1,456,279	2,253,100,000	5.2%	1,526,360	4.81
Freeport	1,385,250,000	941,811	1,462,950,000	5.6%	991,074	5.23
Frye Island	158,400,000	107,694	151,000,000	-4.7%	102,295	-5.01
Gorham	1,467,850,000	997,969	1,541,700,000	5.0%	1,044,423	4.65
Gray	846,050,000	575,217	884,000,000	4.5%	598,865	4.11
Harpswell	1,846,200,000	1,255,204	1,852,450,000	0.3%	1,254,940	-0.02
Harrison	484,800,000	329,608	492,400,000	1.6%	333,576	1.20
Long Island	140,650,000	95,626	145,250,000	3.3%	98,399	2.90
Naples	692,450,000	470,786	732,250,000	5.7%	496,062	5.37
New Gloucester	470,300,000	319,750	485,300,000	3.2%	328,766	2.82
North Yarmouth	431,500,000	293,370	442,700,000	2.6%	299,907	2.23
Portland	7,707,200,000	5,240,009	7,996,350,000	3.8%	5,417,119	3.38
Pownal	214,100,000	145,563	228,250,000	6.6%	154,628	6.23
Raymond	953,050,000	647,964	998,250,000	4.7%	676,263	4.37
Scarborough	3,667,300,000	2,493,342	3,791,950,000	3.4%	2,568,852	3.03
Sebago	378,700,000	257,472	372,050,000	-1.8%	252,045	-2.11
South Portland	3,580,100,000	2,434,056	3,696,350,000	3.2%	2,504,088	2.88
Standish	977,050,000	664,282	1,004,900,000	2.9%	680,768	2.48
Westbrook	1,838,750,000	1,250,138	1,884,650,000	2.5%	1,276,754	2.13
Windham	1,788,800,000	1,216,178	1,867,050,000	4.4%	1,264,831	4.00
Yarmouth	1,438,950,000	978,320	1,532,200,000	6.5%	1,037,987	6.10
	39,379,600,000	26,773,597	40,806,800,000	3.62%	27,644,523	3.25
Tax Calculation	2013	2014	2015		2016	
Total Estimated Expend	34,833,918	37,745,743	39,267,552		39,895,902	
Fotal Estimated Revenu	(10,110,374)	(11,982,439)	(12,493,956)		(12,251,379)	
Designated Surplus	(350,000)	(350,000)	-		-	Net Increas
Fax Revenue Required	24,373,544	25,413,304	26,773,596		27,644,523	3.25
	2013	2014	2015		2016	
Mil Rate	0.0005542936	0.0006580382	0.0006798849		0.0006774489	
Per \$1,000	0.5542936	0.6580382	0.679884907		0.677448937	
Amount for \$200,000 h	\$ 110.86	\$ 131.61	\$ 135.98		\$ 135.49	
Increase		\$ 20.75	\$ 4.37		\$ (0.49)	

TIF District

2016-2017 TIF District Account #9595

Su	b-accounts	
Ŋυ	D-accounts	

0175 Infrastructure – Hydrant Rental		<i>\$5,796</i>
0200 Waterline Extension Bond Payment		<i>\$61,481</i>
Fourteenth payment on 2002 Series F, 15-year bond issue	d for \$885,463.	
Principal-59,030, interest-2,451; Debt will be retired FY		
2222 D		# 42 0 = 0
0300 Route 302 Bond Payment	1 6 6(0(000	<u>\$42,078</u>
Fourteenth payment on 2002 Series F, 15-year bond issue		
Principal- 40,400, interest- 1,678; Debt will be retired FY	2017-2018.	
0350 Street Flag Maintenance		<i>\$1,000</i>
To replace worn flags and damaged poles,brackets		· · · · · · · · · · · · · · · · · · ·
0400 Route 302 Corridor		<i>\$29,721</i>
Raymond Beach	\$5,200	
Includes ground maintenance, sign replacement, fe	nce repair, portable toilet	s, dock installation
and removal		
Panther Run Rest Area/Veterans' Memorial Park	\$700	
Mowing-N/C (included in contract), Portable toilet		
Decorative Street Lights	\$4,600	
Appropriating only for electric usage & maintenance		
Spring cleanup/mulching/weeding	\$12,051	
Mowing of corridor, including Raymond Beach	\$4,659	
Sidewalk plowing/sanding	\$2,211	
Beautification Committee funding	\$300	
0600 Raymond Waterways Protective Association		\$20,000
Money to support prevention of invasive aquatic plant gro	owth. (Appropriation incr	
2016 amount of \$17,500)	(11 1	
,		
0700 Raymond-Casco Historical Society		<i>\$1,800</i>
Same request as 2015-2016		
0800 GPCOG Dues		\$4,436
0850 Economic Development		\$0
0650 Economic Development		<u> </u>
0875 GIS Services		\$25,000
0900 RTP Lake Region Bus		<i>\$9,656</i>
The 2015-2016 appropriation was \$5000		
0975 Maine Volunteer Lake Monitoring		\$0
No request made - \$970 appropriated 2015-2016		

Raymond Waterways Protective Association (RWPA)

Raymond Waterways Protective Association (RWPA)

Who are they? They are a group of civic-minded volunteers from Raymond who foster good waterways stewardship of the lakes, streams, and rivers within Raymond. They do this through two major efforts—Courtesy Boat Inspections(CBI) at all public boat ramps on Raymond lakes; and, through the Invasive Aquatic Plant Control Program doing Education, Outreach, Consulting with landowners on erosion issues, and remediation of harmful plants using Diver Assisted Suction Harvester(DASH) boats to remove and control the spread of milfoil.

Did we support them last year? Yes. The Town of Raymond supported this organization's programs for CBI and DASH at the \$17,500 level. All the awarded funds for this past year have been obligated through their programs. This year's request increases to \$20,000. The additional funds will be used to offset cooperative operations of the DASH boats with the Sebago Lake Milfoil Action Cooperative Alliance. It is planned to use assets belonging to both RWPA and LEA to concentrate on the Bayview Canals area this summer, an area that requires a concerted effort due to the high incidence of milfoil. Our plan is to hit the areas hard as early in the season as is feasible before the tight canals are too encumbered with docks and moored boats.

Who else supports them? RWPA is supported, in part, through the sale of milfoil stickers required for power boats, personal watercraft, and float planes state-wide. Last year they received a total of \$16,135 distributed from the milfoil sticker fund from the Department of Environmental Protection. Additional funding comes from RWPA's direct solicitations to landowners in Raymond.

Should we continue to support them? Yes. Most taxpayers believe that protection of our waterways from invasive species of plants and animals is an inherently governmental function and should be done by the government The reality is that Maine state government is inadequately staffed and funded to do the job and without the leveraged support of organizations such as RWPA the work and the protection would simply not get done.

How would our Taxpayers feel about supporting them? The overwhelming anecdotal comments received about their stewardship of resources and impact has been very positive (recall the recent citizen survey, p 41-42). Most understand that high quality waterways free of invasive plants and animals directly contributes to the value of their properties and the enjoyment of their lake activities as well as maintaining a growing tax base.

Decision to fund: Yes, at \$20,000.



BOB CHAPIN, President 207 655-1028/ 571 217-1700

Chapin780@aol.com

Raymond Casco Historical Society

November 19, 2015

Raymond Town Manager

401 Webbs Mill Road

Raymond, Maine 04071

Dear Don;

The Historical Society requests that the Town of Raymond again budget \$1800 for the operational support of the society and museum for the year 2016.

The Raymond Casco Historical Society is a charitable, educational and non-profit organization that devotes its resources to the collection, preservation and interpretation of materials documenting the history of the Towns of Raymond and Casco.

We sincerely thank the town for our past support and we need the help to keep this all volunteer organization functioning.

Pamela W. Grant

Raymond Casco Historical Societ,

PO Box 1055

Raymond, Maine 04071

Regional Transportation Program (RTP)



To: Town Managers: Robert Peabody, Bridgton; Ephrem Paraschak, Naples; David Morton, Casco;

Don Willard, Raymond; Anthony Plante, Windham

From:

Jack De Beradinis, Executive Director, RTP

Date:

January 12, 2016

Re: Funding Request for Lakes Region Explorer FY 7/1/2016 - 6/30/2017

I am writing to request financial support in the amount of \$9,656 from each the five towns along Route 302 served by RTP's Lakes Region Explorer, namely: Bridgton, Naples, Casco, Raymond and Windham. I have included budgetary information along with an update on our service to the Lakes Region. Please consider this proposal separate from RTP's annual funding request to supplement our demand/response and shopper shuttle transportation to your communities.

As stated in my request last year, this public bus service is made possible through the efforts and support of many individuals, businesses and governmental entities that work closely with RTP. Our key partners in this endeavor include the five towns named above, the Federal Transit Administration, MaineDOT, GPCOG, Opportunity Alliance, Cumberland County, Department of Energy, Bridgton Transit Association, Community Transportation Association of America and local newspapers, etc.

Last summer the shuttle was extended to include the Town of Bridgton. We now have a regular and affordable public bus service between Bridgton and Portland that includes stops in each town. RTP's Lakes Region Explorer makes connections to the Metro bus in Westbrook and ends at the Metro's hub on Elm Street in Portland. In addition to the scheduled stops, the driver will make a few extra pickups and drop-offs along the way providing such accommodations are safe and do not cause the bus to run behind schedule. Our service provides four-round trips each weekday starting in Bridgton at 6:00 AM and ending back in Bridgton at 10:15 PM. In the first year of service, RTP provided 5,375 one-way trips for individuals going to work, medical appointments, shopping, school, summer camps, recreation and personal visits. During the second year of service ended December 2015, the Explorer provided 6,462 trips representing a 20% increase. With additional promotional efforts and resources, we project that the annual trips will increase to 8,000 in our current calendar year.

Utilizing RTP's hybrid-fueled bus, this service promotes energy and environmental conservation by reducing the dependence on single occupancy vehicles, subsequent fuel consumption and greenhouse gas emissions. The Explorer helps to reduce congestion on the heavily traveled Route 302 comidor and reduces transportation costs for the riders while providing access to the fixed route system in Portland.

127 St. John Street, Portland, Maine 04102-3072 207.774.2666 PHONE | 800.244.0704 TOLL FINE | 207.828,8899 FAX

rtprides.org

Some notable developments and events over the past six months include: service extended to Bridgton, new branding for the Lakes Region Explorer, additional stops, two applications submitted for Community Development Block Grants to underwrite the cost of 10-ride tickets for low to moderate income riders, MaineDOT funds GPCOG \$12,000 for technical assistance, and Community Transportation Association of America provides \$10,000 for a promotional consultant.

Given that RTP is a small nonprofit agency that continues to struggle with its own financial issues to provide transportation to the disabled, elderly and low-income residents of Cumberland County, we remain totally dependent on the five towns served by the Explorer to continue their individual contribution of \$9,656 for FY 2016-17. The proposed Budget for FY 2016-17 includes four round trips between Bridgton and Portland each weekday as currently provided. The 'operational' part of the budget amounting to \$109,000 reflects the direct costs and related revenues to operate the bus service. RTP will provide \$33,280 from federal rural funds, \$12,440 of in-kind staff support and apply \$15,000 in estimated fare box revenues. The five towns would provide a total of \$48,280 or \$9,656 per town. The 'supplemental' part of the budget reflects additional cash and in-kind contributions from our support network for planning and promotions.

Beyond the dollars and cents that make the wheels turn, i would like to extend my appreciation to the officials and residents of all five towns who worked with us to make public transportation a part of their communities. We should all take pride in this accomplishment.

Thank you

Lakes Region Bus Service 7/1/2016 - 6/30/2017 <u>Bridgton-Portland/ 4 round trips daily/ Monday-Friday</u> (Lakes Region stops in Bridgton, Naples, Casco, Raymond, Windham)				
Bridgton-Portland/ 4 round trips daily/ Monday-Friday (Lakes Region stops in Bridgton, Naples, Casco, Raymond, Windham)			1	
(Lakes Region stops in Bridgton, Naples, Casco, Raymond, Windham)				
			- 1	
Operational Support and Revenue				
RTP applies FTA 5311 rural funds			1	33,28
RTP in-kind contribution of Admin/Dispatch/FICA expense	- 1		1	12,44
Contribution from 5 towns (\$9,656 per town)			1	48,28
Farebox revenues			1	15,00
Total Operational Support and Revenue				109,00
Operational Expense				
Travel hours per week	70			
Weeks per year	52			
Total Annual Hours		3,640		
Drivers Rate of Pay		14.06	t - +	
Drivers' Wages			51.178	
Administrative Wages (3% of 173,893)	+		5,217	
Dispatch Wages (3% of 211,373)			6,341	
Fica (7.65%)			4,799	
Uniforms (3 drivers)			750	
Warkers' Comp (51,178/ 100 x \$5.16)			2,641	
Unemployment	+		810	
Bus WIFI	t		480	
Publications			500	
Miles Weekly (40 miles x 8 trips x 5 days)	1,600			
Weeks per year	52		<u> </u>	70.
Total Miles (discounted to 95% for holidays and weather)		79,040		
Average Miles per gallon		8.5		
Gallons Required		9,299		
Diesel Price per Gallon (Net of fuel tax)		3.00		
ruel Expense			27,896	
stimated Vehicle Maintenance	-		7,500	
Alscellaneous and adjustment for rounding			887	
otal Operational Expense				109,000
				103,000
upplemental Support/Expense				
MaineDOT grant to GPCOG for administrative support for planning, presentations, coordination, etc.				12,000
1DOT administrative support for planning and advertising (In-Kind)		1	estimated	10,000
pportunity Alliance administrative support for planning, presentations, coordination, etc. (In-Kind)		-	estimated	10,000
ommunity Transportation Association of America grant for Promotions Consultant				10,000
otal Supplemental Support/Expense				42,000

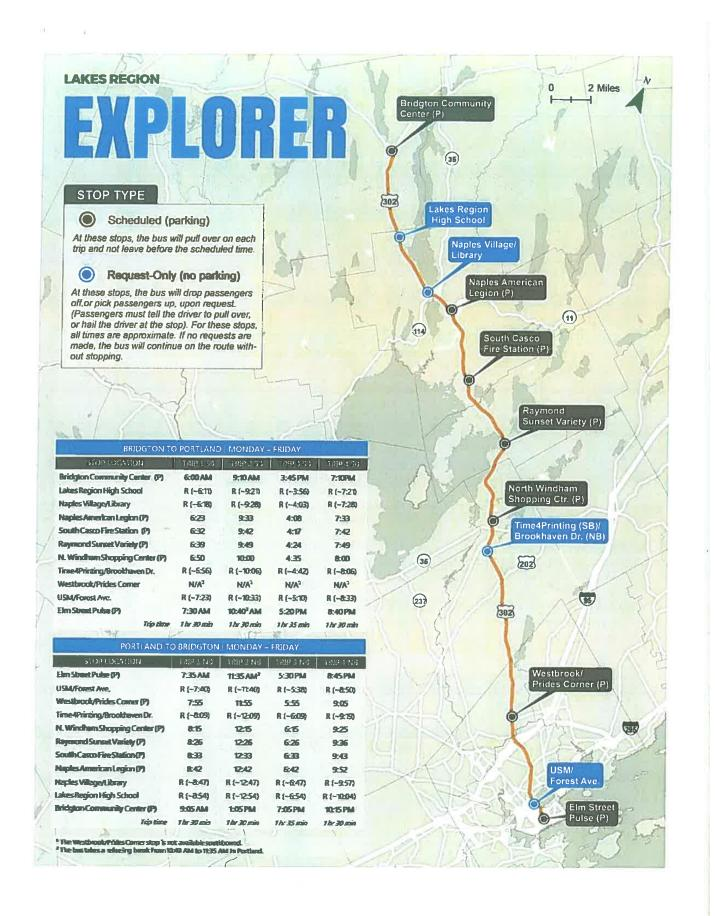
L Rex Bus Graphics Final? 8-7-15

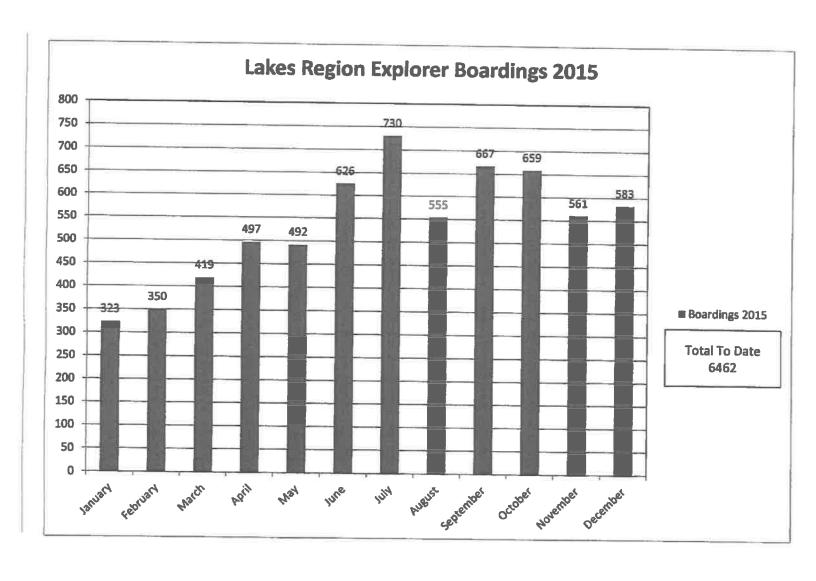












- Arts
- Entertainment
- Gallery
- News
- Obituaries
- Opinion
- School
- Sports

Lakes Region Explorer bus service celebrated

Recommend 4 0

August 28th, 2015



AMONG THOSE ON HAND to celebrate
the start of bus service in Bridgton
were, from left, Sally Chappell and
another member of the Bridgton
Transportation Coalition; Rick Harbison,
planner for the Greater Portland Council
of Governments; Carmen Lone,
executive director of the Bridgton
Community Center; Jack Uminski,
Regional Transportation System bus
driver; Phyllis Ginzler, state
representative; Paul Hoyt, Bridgton

http://www.bridgton.com/lakes-region-explorer-bus-service-celebrated/

8/31/2015

selectman; Bill Hurley, transit
supervisor for the Department of
Transportation; Jack DeBeradinis, RTP
executive director; Ken Murphy,
Bridgton selectman; Bob Peabody,
Bridgton town manager; and Anne
Krieg, Bridgton planner.
(Geraghty Photo)

By Gail Geraghty

Staff Writer

Town officials and true believers of public transit came together Monday to celebrate the journey of finally bringing bus service to Bridgton.

The Lakes Region Bus, soon to be renamed the Lakes Region Explorer, began service Monday, Aug. 17, from Portland to the Bridgton Community Center, offering four trips a day on weekdays with stops in Naples, Casco, Raymond, Windham and Westbrook.

"Whether you're day-tripping in the Lakes Region, traveling to work in Portland or making the connection between Lakes Region towns, the Lakes Region Explorer is a great way to travel," said an official press release from the bus provider, Regional Transportation Systems. As a pilot program, the bus provided service all last year as far as Naples, but its future was in doubt until this summer, when voters in the towns along its route agreed to help chip in to meet the service's \$139,000 annual operating costs.

Rick Harbison, planner for the Greater Portland Council of Governments, called the Lakes Region Explorer "a great example of collaboration on so many levels" — the result of many months of planning and marketing by GPCOG, RTP, the state Department of Transportation, Opportunity Alliance and local town and city governments along the route.

Harbison said a regional GPCOG survey done this spring showed strong support for public funding, and helped tip the balance in the bus's favor. Support in Bridgton was the strongest among the 450 survey respondents, with 88% of Bridgton residents supporting public funding.

http://www.bridgton.com/lakes-region-explorer-bus-service-celebrated/

8/31/2015

Carmen Lone, executive director of the Bridgton Community Center, said a strong core of Bridgton residents have been working on public bus service for seven years. "I'm so happy that people did not give up on it," she told the gathering of around 20 people outside the Community Center, with the bus parked by the front door. "They pursued it in every way they could."



A LOOK INSIDE — The Lakes Region Bus, soon to be renamed the Lakes Region Explorer, has 18 seats and two wheelchair-accessible stations. It is airconditioned and has Wi-Fi and a bike rack, offering a one-way trip from the Bridgton Community Center to Portland for \$3 (\$2 for seniors), with stops in Naples, Casco, Raymond, Windham and Westbrook. The bus offers four round trips each weekday, starting at 6 a.m. in Bridgton, with the latest return at 10:15 p.m.

(Geraghty Photo)

Town Manager Bob Peabody agreed that the efforts of the Bridgton Transportation Group were instrumental in bringing the service to Bridgton. "They took matters into their own hands."

Sally Chappell, who was one of the transportation group's members, gave much of the credit to resident George Bradt, who was unable to attend the celebration.

http://www.bridgton.com/lakes-region-explorer-bus-service-celebrated/

8/31/2015

"When he takes on an issue, he really goes to it and gets the job done," she said of Bradt.

"This is democracy in action. Because of persistence, because of people in need like my husband, who hasn't driven a day in his life."

Chappell noted that Bridgton has an aging demographic, and "All of us will come to a point when we have to put driving in the hands of professionals."

Peabody joked that Bridgton might want to consider a new slogan — "Getting rid of one squeaky wheel at a time."


The bus will have three RTP drivers assigned to it. One of them, Jack Uminski, was on hand for the celebration, and said he made several pickups in Bridgton his first two days on the Bridgton-to-Portland route. "One was a lady with a big suitcase," he said.

Uminski said he expects the ridership numbers in Bridgton will increase as word-of-mouth spreads that the low-cost transportation service is available.

RTP Executive Director Jack DeBeradinis said the nonprofit transportation organization hopes to increase from the 5,500 trips provided in the first year of operation of the Lakes Region Bus to 7,500 trips over the coming year. From January 2014 to April 2015, there was an average of five Naples riders per day, with two from Raymond, five from Windham, one from Westbrook and 12 from Portland.

Several people speaking at the celebration said they believe the bus service will provide an economic boon to Bridgton and the Lakes Region, drawing commuters from the Greater Portland area for a day of shopping. Others mentioned the jobs benefit for people unable to find work locally but without transportation to Windham, Westbrook or Portland.

Lakes Region Bus Survey, March 2015



	Poor	Fair	Good	Excellent	Total
Days and times the bus runs	3.61% 2	31.58% 18	33.33% 19	31.58% 18	
Location of bus stops	1.75%	15. 79% 9	40.35% 23	42.11% 24	
Time/Length of trip	0.60% 0	3.51% 2	49.12% 28	47.37% 27	
On-time performance	1.79%	6.30% 3	35.71% 20	57.14% 32	
Link to other transit providers	1.76%	3, 51% 2	35.09% 20	59.65% 34	
Cost of Fare	0.00% 0	6.26% 3	29,82% 17	84.91% 37	
Comfort	0.48%	7.14% 4	41.07% 23	\$1.79% 29	
Security/Safety	0.00% 0	1,75% 1	29.82% 17	68,42% 39	
Easy to read schedule and brochure	1.75%	0.00%	21.05% 12	77.18% 44	5
Courtequaness and professionalism of staff	0.00%	0.00%	8.77% 5	91.23% 52	5

Estimated Municipal (Non-Property Tax) Revenues

Estimated Municipal (Non-Property Tax) Revenues FY 2016-17

										A 1155
	Account	16/17 Budget	15/16 Budget	14/15 Budget	13/14 Budget	12/13 Budget	11/12 Budget	10/11 Budget	09/10 Budget	\$diff last/this yr
R3050	Public Cable Franchise Agreement	\$37,000	\$38,000	\$38,000	\$39,000	\$39,000	\$37,000	\$36,000	\$34,000	-\$1,000
R3100	Crown Castle Tower Lease	\$0	\$0	\$0	\$0	\$42,526	\$40,000	\$38,984	\$37,812	\$0
R3150	Excise Taxes	\$840,000	\$812,000	\$780,000	\$740,000	\$720,000	\$720,000	\$730,000	\$780,000	\$28,000
R3200	Municipal Revenue Sharing	\$130,000	\$130,470	\$130,470	\$195,000	\$205,000	\$200,000	\$200,000		-\$470
R3220	Local Road Assistance	\$51,500	\$51,000	\$54,000	\$55,000	\$54,000	\$52,000	\$52,000	\$55,000	\$500
R3270	Tree Growth	\$8,400	\$8,000	\$8,000	\$10,000	\$8,000	\$7,000	\$7,000		\$400
R3280	Veterans Exemption	\$2,600	\$2,600	\$2,500	\$2,500	\$4,000	\$2,300	\$2,300	. ,	\$0
R3300	Snowmobile Reimbursements	\$2,200	\$1,800	\$1,600	\$1,400	\$2,400	\$2,200	\$2,800	. ,	\$400
R3320	CEO/Planning Board Fees	\$75,000	\$60,000	\$50,000	\$50,000	\$50,000	\$50,000	\$55,000	·	\$15,000
R3360	Municipal Fees	\$18,500	\$19,500	\$19,500	\$20,000	\$20,000	\$20,000	\$20,000	\$20,000	-\$1,000
R3380	Public Safety Income - Town of Frye Island	\$15,000	\$15,000	\$15,000	\$15,000	\$15,000	\$15,000	\$15,000	\$20,000	\$0
R3385	Public Safety Income - Town of Gray	\$0	\$0	\$0	\$0	\$10,000	\$10,000	\$0	\$0	\$0
R3400	Fire and Rescue Ambulance Collections	\$147,000	\$147,000	\$145,000	\$145,000	\$145,000	\$145,000	\$160,000	·	\$0
R3435	Solid Waste - Bag Tag Income	\$100	\$250	\$400	\$400	\$700	\$800	\$1,000	\$1,200	-\$150
R3475	Sale of Recyclables	\$0	\$0	\$0	\$0	\$0	\$0	\$0		\$0
R3440	Recycling Bins	\$0	\$0	\$0	\$0	\$200	\$200	\$150	. ,	\$0
R3480	Lien Charges	\$6,500	\$6,500	\$6,000	\$6,000	\$5,000	\$5,000	\$4,000	· ·	\$0
R3500	Miscellaneous	\$33,000	\$33,000	\$33,000	\$35,000	\$60,000	\$60,000	\$55,000	·	\$0
R3520	Interest Income - Taxes	\$35,000	\$35,000	\$35,000	\$35,000	\$35,000	\$30,000	\$30,000		\$0
R3530	Interest Income - Investments	\$5,000	\$5,000	\$2,000	\$2,000	\$5,000	\$10,000	\$20,000	\$40,000	\$0
R3550	Clerk Fees	\$3,200	\$3,200	\$3,200	\$3,500	\$3,500	\$3,900	\$3,200	\$3,200	\$0
R3560	Perpetual Care	\$4,000	\$4,000	\$4,000	\$4,000	\$4,000	\$4,000	\$4,000	\$4,000	\$0
R3600	Parking Fines	\$0	\$300	\$300	\$500	\$300	\$200	\$500	\$500	-\$300
R3800	School Plowing Income	\$0	\$7,000	\$7,000	\$7,000	\$7,000				-\$7,000
R3900	Luther Gulick Fund Contribution	\$3,000	\$3,000	\$3,000	\$3,000	\$3,000				\$0
R4000	Fund Balance Contribution	\$75,000	\$0	\$428,500	\$0	\$0	\$88,406	\$129,214	\$146,300	\$75,000
	Total	\$1,492,000	\$1,382,620	\$1,766,470	\$1,369,300	\$1,438,626	\$1,503,006	\$1,566,148	\$1,693,675	\$109,380
										\$0
R4050	Homestead Exemption Reimbursement	\$91,000	\$61,000	\$56,000	\$55,000	\$55,000	\$60,000	\$78,000	\$55,000	\$30,000
R4051	BETE Reimbursement	\$20,000	\$18,723	\$8,000	\$15,000	\$15,000	\$10,000	\$14,000	\$0	\$1,277
R4052	Use of Assessing Reserve	\$0	\$0	\$0	\$0	\$70,000				\$0
R4053	Use of Tower Easement Funds	\$0	\$0	\$0	\$705,000					\$0
R4054	Use of Voting Machine Reserve	\$0	\$0	\$0	\$6,500					\$0
R4055	Use of Timber Sale Income	\$0	\$25,000	\$55,000						-\$25,000
R4060	Use of TIF Reserve	\$0	\$10,000	\$32,000						-\$10,000
	Total Anticipated Revenues	\$1,603,000	\$1,497,343	\$1,917,470		\$1,578,626	\$1,573,006	\$1,658,148	\$1,748,675	
									Total anticipated change	\$105,657